

Performance guaranteed

Thermo Fisher

SCIENTIFIC

Product data sheet

ADAMTS5 Polyclonal Antibody

Catalog Number PA5-32142

Details		Species Reactivity	
Size	100 µL	Species reactivity	Human, Rat
Host/Isotope	Rabbit / IgG	Published species	Not Applicable
Class	Polyclonal	Tested Applications	Dilution *
Туре	Antibody	Immunohistochemistry (Paraffin)	1:100-1:1,000
Immunogen	Recombinant fragment corresponding to a region within amino acids 318 and 629 of Human ADAMTS5	(IHC (P)) Western Blot (WB) [*] Suggested working dilutions are given as a guide only. It is recommended that the user titrate the product for use in their own experiment using appropriate negative and positive controls.	
Conjugate	Unconjugated		
Form	Liquid		
Concentration	1 mg/mL		
Purification	Antigen affinity chromatography		
Storage buffer	PBS, pH 7, with 1% BSA, 20% glycerol		
Contains	0.01% thimerosal		

Product specific information

Storage Conditions

Recommended positive controls: HeLa, HepG2, PC-12, Rat-2. Predicted reactivity: Mouse (98%), Rat (98%), Zebrafish (84%), Bovine (98%). Store product as a concentrated solution. Centrifuge briefly prior to opening the vial.

Store at 4°C short term. For long term storage, store at -20°C,

avoiding freeze/thaw cycles.

Background/Target Information

ADAMTS5, also known as Implantin or Aggrecanase 2, is a member of the larger family of ADAMs (A Disintegrin And Metalloproteinase) metalloproteinases containing thrombospondin (TS) repeats. ADAMTS5 (A Disintegrin And Metalloproteinase with Thrombospondin-5 motif) was first described as ADAMTS5, a protein elevated in mice during the peri-implantion period. At the same time, another group identified Aggrecanase 11, a protein elevated in arthritic synovium. The name was later changed to ADAMTS5. ADAMTS5 is expressed in human and mouse. It has been found in heart, lung, cervix, uterus, ovary, brain, cartilage, and numerous other tissues, as well as chondroblastoma cell lines.

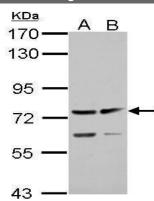
For Research Use Only. Not for use in diagnostic procedures. Not for resale without express authorization.

arch Use Only. Not for use in diagnostic procedures. Not for resale without express authori

mpanying package inserts ("Documentation"). No claim of suitability for use in applications regulated by FDA i ted to normal proper and intended usage. This warranty does not extend to anyone other than the Buyer. Any rided herein is valid only when used by properly trained individuals. Unless Buyer is merely illustrative of the general type and quality of goods and do

S OF MERCHANTABILITY, FITNESS FOR ANY PARTICULAR PURPOSE. OR NON INFEINGEMENT. BUYER'S EXCLUSOP ERMEDY FOR NON-CONFORMING PRODUCTS DURING THE WARRANTY SOLG OPTION. THERE IS NO BOLIGATION TO REPAR. REPLACE OR REFUND FOR PRODUCTS AS THE RESULT OF (I) ACCIDENT. DISATER OR EVENT OF FORCE MALEURE, (II) MINUSE. IGNED, OR (IV) IMPROPER STORAGE AND HANDLING OF THE PRODUCTS. STHE RESULT OF (I) ACCIDENT. DISATER OR EVENT OF FORCE MALEURE, (II) MINUSE. Disatic uses, exiv or or in vito therapeutic uses, or any type of consumption by or application to human or animals. IPLED, AT SELLER'S SOLE OF RE NOT DESIGNED, O as, in vitro diagnostic us PERIOD IS LIMITED TO REPAIR, REPLACEMENT OF OR REFUND FOR THE NON-CONFORMING FAULT OR NEGLIGENCE OF OR BY BUYER, (III) USE OF THE PRODUCTS IN A MANNER FOR W for research only and is not to be used for any other purpose, including without limitation, unauthorized ICH THEY

Product Images For ADAMTS5 Polyclonal Antibody

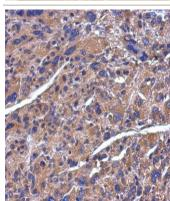


ADAMTS5 Antibody (PA5-32142) in WB

Western Blot using ADAMTS5 Polyclonal Antibody (Product # PA5-32142). Sample (30 µg of whole cell lysate). Lane A: HeLa. Lane B: HepG2 . 7.5% SDS PAGE. ADAMTS5 Polyclonal Antibody (Product # PA5-32142) diluted at 1: 3,000.

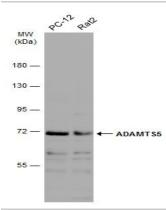
ADAMTS5 Antibody (PA5-32142) in IHC (P)

ADAMTS5 Polyclonal Antibody detects ADAMTS5 protein at cytosol on human hepatoma by immunohistochemical analysis. Sample: Paraffin-embedded human hepatoma. ADAMTS5 Polyclonal Antibody (Product # PA5-32142) dilution: 1:250. Scale bar = 100 µm. Antigen Retrieval: EDTA based buffer, pH 8.0, 15 min.



ADAMTS5 Antibody (PA5-32142) in IHC (P)

Immunohistochemical analysis of paraffin-embedded human hepatoma, using ADAMTS5 (Product # PA5-32142) antibody at 1:500 dilution. Antigen Retrieval: EDTA based buffer, pH 8.0, 15 min.



ADAMTS5 Antibody (PA5-32142) in WB

Western Blot analysis of ADAMTS5 was performed by separating 30 µg of various whole cell extracts by 7.5% SDS-PAGE. Proteins were transferred to a membrane and probed with a ADAMTS5 Polyclonal Antibody (Product # PA5-32142) at a dilution of 1:5000 and a HRP-conjugated anti-rabbit IgG secondary antibody.

I hermo Fish

SCIENTIFIC

For Research Use Only. Not for use in diagnostic procedures. Not for resale without express authorization.

Products are warranted to operate or perform substantially in conformance with published Product specifications regulated by FDA is made. The warranty provided herein is valid only when used by properly trained individuals. Unless otherwise stated in the Documentation, his warranty is limited to one year from date of shipment when the Product is subjected to normal, proper and intended usage. This warranty does not extend to anyone other than the Buyer. Any model or sampl furnished to Buyers is merely illustrative of the egneral type and quality of goods and does not represent that any Product will conform to usuch model.

NO OTHER WARRANTES, EXPRESS OR IMPLED ARE GRANTED INCLUDING WITHOUT LIMITATION, IMPLED WARRANTES OF MERCHANTABILTY, FITNESS FOR ANY PARTICULAR PURPOSE, OR NON INFRINGEMENT. BUYER'S EXCLUSIVE REMEDY FOR NON-CONFORMING PRODUCTS DURING THE WARRANTE PERIOD IS UNITED TO REPAR, REPLACEMENT OF OR REFUND FOR THE NON-CONFORMING PRODUCTS) AT SELLER'S SOLE OFTION. THERE IS NO BALGATION TO REPAR, REPLACE OR REFUND FOR ROM-CONFORMING PRODUCTS DURING THE WARRANTE FAULT OR NECLIGENCE OF OR BY UND FOR REFUND FOR THE NON-CONFORMING PRODUCTS) AT SELLER'S SOLE OFTION. THERE IS NO BALGATION TO REPAR, REPLACE OR REFUND FOR THE NON-CONFORMING PRODUCTS DURING THE WARRANTE FAULT OR NECLIGENCE OF OR BY UND FOR REFUND FOR THE NON-CONFORMING PRODUCTS) AT SELLER'S SOLE OFTION. THERE IS NO BALGATION TO REPAR, REPLACE OR REFUND FOR THE NON-CONFORMING PRODUCTS DURING THE WARRANTE FOR THE ADVISION OF THE PRODUCTS IN A MANNER FOR WHICH THEY WEER NOT DESIGNED, OR (19) (MIRROPER STORAGE AND HANDLING OF THE PRODUCTS. AT THE RESULT OF (1) ACCENTRATION OF THE PRODUCTS AT THE RESULT OF (1) ACCENTRATION OF THE PRODUCTS AT THE RESULT OF (1) ACCENTRATION OF THE PRODUCTS AT THE RESULT OF (1) ACCENTRATION OF THE PRODUCTS AT THE RESULT OF (1) ACCENTRATION OF THE PRODUCTS AT THE RESULT OF (1) ACCENTRATION OF THE PRODUCTS AT THE RESULT OF (1) ACCENTRATION OF THE PRODUCTS AT THE RESULT OF (1) ACCENTRATION OF THE PRODUCTS AT THE RESULT OF (1) ACCENTRATION OF THE PRODUCTS AT THE RESULT OF (1) ACCENTRATION OF THE PRODUCTS AT THE RESULT OF (1) ACCENTRATION OF THE PRODUCTS AT THE RESULT OF (1) ACCENTRATION OF THE PRODUCTS AT THE RESULT OF (1) ACCENTRATION OF THE PRODUCTS AT THE RESULT OF (1) ACCENTRATION OF THE PRODUCTS AT THE RESULT OF (1) AND ACCENTRATION OF THE PRODUCTS AT THE RESULT OF (1) AND ACCENTRATION OF THE PRODUCTS AT THE RESULT OF (1) AND ACCENTRATION OF THE PRODUCTS AT THE RESULT OF (1) AND ACCENTRATION OF THE RESULT OF (1) AND ACCENTRATION OF THE PRODUCTS AT THE RESULT OF (1) AND ACCENTRATION OF THE RESULT OF (1) AND ACCENTRATION OF THE RESULT OF (1