





BLNK Monoclonal Antibody (5G9)

Catalog Number MA5-15868 Product data sheet

Catalog Hambol III/10 10000	
Details	
Size	100 μL
Host/Isotope	Mouse / IgG1
Class	Monoclonal
Туре	Antibody
Clone	5G9
Immunogen	Purified recombinant fragment of human BLNK expressed in E. Coli.
Conjugate	Unconjugated
Form	Liquid
Concentration	Conc. Not Determined
Storage buffer	ascites
Contains	0.03% sodium azide
Storage Conditions	Store at 4°C short term. For long term storage, store at -20°C, avoiding freeze/thaw cycles.

Species Reactivity	
Species reactivity	Human, Mouse
Tested Applications	Dilution *
ELISA (ELISA)	1:10,000
Flow Cytometry (Flow)	1:200-1:400
Immunohistochemistry (IHC)	1:200-1:1,000
Western Blot (WB)	1:500-1:2,000
Immunocytochemistry (ICC/IF)	1:200-1:1,000

^{*} Suggested working dilutions are given as a guide only. It is recommended that the user titrate the product for use in their own experiment using appropriate negative and positive controls.

Product specific information

MA5-15868 targets BLNK in indirect ELISA, FACS, IF, IHC, and WB applications and shows reactivity with Human and mouse samples. The MA5-15868 immunogen is purified recombinant fragment of human BLNK expressed in E. Coli. . MA5-15868 detects BLNK which has a predicted molecular weight of approximately 68kDa.

Background/Target Information

B cell linker protein (Blnk) is a protein encoded by the Blnk gene located on chromosome 10 in humans. It is also known as SLP 65 (Src homology 2 domain-containing leukocyte protein of 65 kDa). It derives its name from being an adaptor protein in the B cell receptor signaling cascade with several supporting studies showing improper development of B cells in the absence of Blnk. Blnk undergoes tyrosine phosphorylation by Syk, a B cell receptor activated kinase, which provides a platform for interaction of signaling intermediaries such as the Vav GEF and Grb2.

For Research Use Only. Not for use in diagnostic procedures. Not for resale without express authorization.

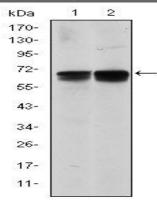
For Research Use Only. Not for use in diagnostic procedures. Not for resale without express authorization

Products are warranted to operate or perform substantially in conformance with published Product specifications in effect at the time of sale, as set forth in the Production documentation, specifications and/or accompanying package inserts ("Documentation"). No claim of suitability for use in applications regulated by FDA is made. The warranty provided herein is valid only when used by properly trained individuals. Unless otherwise stated in the Documentation, this warranty is limited to one year from date of shipment when the Product is subjected to normal, proper and intended usage. This warranty does not extend to anyone other than the Buyer. Any model or sample

NO OTHER WARRANTIES, EXPRESS OR IMPLED, ARE GRANTED INCLUDING WITHOUT LIMITATION, IMPLIED WARRANTIES OF MERCHANTABILITY, FITNESS FOR ANY PARTICULAR PURPOSE, OR NON INFRINGEMENT. BUYER'S EXCLUSIVE REMEDY FOR NON-CONFORMING PRODUCTS DURING THE WARRANTY PERIOD IS LIMITED TO REPAIR, REPLACE OR REFUND FOR REPLIAD FOR THE NON-CONFORMING PRODUCT(S) AT SELLER'S SOLE OPTION. THERE IS NO OBLIGATION TO REPAIR, REPLACE OR REFUND FOR PRODUCTS AS THE RESULT OF (I) ACCIDENT, DISASTER OR EVENT OF FORCE MAJEURE, (II) MISUSE, FAULT OR REGIGE/GENCE OF OR BY BUYER, (III) USE of THE PRODUCTS IN A MANNER FOR WHICH THEY WERE NOT DESIDE, OR (IV) IMPROPER STORAGE AND HANDLING OF THE PRODUCTS. Unless otherwise expressly stated on the Product or in the documentation accompanying the Product, the Product is intended for research only and is not to be used for any other purpose, including without limitation, unauthorized commercial uses, in vitro diagnostic uses, ex vivo or in vivo therapeutic uses, or any type of consumption by or application to human or animals.

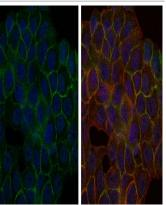


Product Images For BLNK Monoclonal Antibody (5G9)



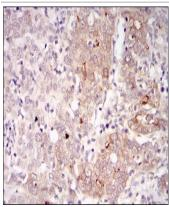
BLNK Antibody (MA5-15868) in WB

Western blot analysis of BLNK using BLNK monoclonal antibody (Product # MA5-15868) in NIH/3T3 (1) and BCBL-1 (2) cell lysate.



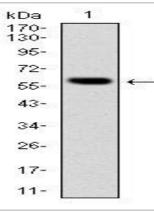
BLNK Antibody (MA5-15868) in ICC/IF

Immunofluorescence analysis of HepG2 cells using BLNK monoclonal antibody (Product # MA5-15868) (Green). Blue: DRAQ5 fluorescent DNA dye. Red: actin filaments have been labeled with phalloidin.



BLNK Antibody (MA5-15868) in IHC (P)

Immunohistochemical analysis of paraffin-embedded human cervical cancer tissues using BLNK monoclonal antibody (Product # MA5-15868) followed with DAB staining.



BLNK Antibody (MA5-15868) in WB

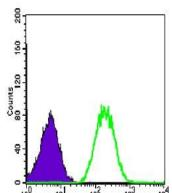
Western blot analysis of BLNK using a BLNK monoclonal antibody (Product # MA5-15868) against a human BLNK (AA: 34-216) recombinant protein.

For Research Use Only. Not for use in diagnostic procedures. Not for resale without express authorization.

Products are warranted to operate or perform substantially in conformance with published Product specifications in effect at the time of sale, as set forth in the Production documentation, specifications and/or accompanying package inserts ("Documentation"). No claim of suitability for use in applications regulated by FDA is made. The warranty provided herein is valid only when used by properly trained individuals. Unless otherwise stated in the Documentation, this warranty is limited to one year from date of shipment when the Product is subjected to normal, proper and intended usage. This warranty does not extend to anyone other than the Buyer. Any model or sample furnished to Buyer is merely illustrative of the general type and quality of goods and does not represent that any Product will conform to such model or sample.

NO OTHER WARRANTIES, EXPRESS OR IMPLED, ARE GRANTED INCLUDING WITHOUT LIMITATION, IMPLIED WARRANTIES OF MERCHANTABILITY, FITNESS FOR ANY PARTICULAR PURPOSE, OR NON INFRINGEMENT, BUYER'S EXCLUSIVE READED FOR NON-CONFEORMING PRODUCTS DURING THE WARRANTY PERIOD IS LIMITED TO REPLAY, REPLACED RETURN FOR REFULDING FOR REFULD FOR OR REFULD FOR OR REFULD FOR THE NON-CONFEORMING PRODUCTS DURING THE WARRANTY PERIOD IS STEED REPLACED RETURN FOR REFULD FOR R





BLNK Antibody (MA5-15868) in Flow

Flow cytometric analysis of NIH/3T3 cells using BLNK monoclonal antibody (Product # MA5-15868) (green) and negative control (purple).

For Research Use Only. Not for use in diagnostic procedures. Not for resale without express authorization.

Products are warranted to operate or perform substantially in conformance with published Product specifications in effect at the time of sale, as set forth in the Production documentation, specifications and/or accompanying package inserts ("Documentation"). No claim of suitability for use in applications regulated by FDA is made. The warranty provided herein is valid only when used by properly trained individuals. Unless otherwise stated in the Documentation, this warranty is limited to one year from date of shipment when the Product is subjected to normal, proper and intended usage. This warranty does not extend to anyone other than the Buyer. Any model or sample functions to the product is subjected to from the product of the general type and quality of goods and does not represent that any product will confine the subject of the product of the general type and quality of goods and does not represent that any product will confine the product in the product of the general type and quality of goods and does not represent that any product will confine the product its subjected to normal, proper and intended usage. This warranty does not extend to anyone other than the Buyer. Any model or sample functions are producted to normal, proper and intended usage. This warranty does not extend to anyone other than the Buyer. Any model or sample function of the product is subjected to normal, proper and intended usage. This warranty does not extend to anyone other than the Buyer. Any model or sample function of the product is subjected to normal, proper and intended usage. This warranty does not extend to anyone other than the Buyer. Any model or sample function of the product is subjected to normal, proper and intended usage. This warranty does not extend to anyone other than the Buyer. Any model or sample function of the product is subjected to normal, properly any model or sample function of the product is subjected to normal, provided to the product is subjected to normal, provided to the product is subjected to norm

NO OTHER WARRANTIES, EXPRESS OR IMPLED, ARE GRANTED INCLUDING WITHOUT LIMITATION, IMPLIED WARRANTIES OF MERCHANTABILITY, FITNESS FOR ANY PARTICULAR PURPOSE, OR NON INFRINGEMENT. BUYER'S EXCLUSIVE REMEDY FOR NON-CONFORMING PRODUCTS DURING THE WARRANTY PERIOD IS LIMITED TO REPAIR, REPLACE OR REFUND FOR THE RESULT OF (1) ACCIDENT, DISASTER OR EVENT OF FORCE MAJEURE, (1) MISUSE, FAULT OR NEGLEGIESOF OF 0R BY BUYER, (11) USE OF THE PRODUCTS IN A MANNER FOR WHICH THEY WERE NOT DESPONDED RETORAGE AND HANDLING OF THE PRODUCTS. HOW In this softensive sexpressly stated on the Product or in the documentation accompanying the Product, the Product is intended for research only and is not to be used for any other purpose, including without limitation, unauthorized commercial uses, in vitro diagnostic uses, or any type of consumption by or application to human or animals.

