PFKFB2 Recombinant Rabbit Monoclonal Antibody (2H2L15)

Product Details

Size	100 µg	
Species Reactivity	Human	
Host/Isotype	Rabbit / IgG	
Expression system	Expi293	
Class	Recombinant Monoclonal	
Туре	Antibody	
Clone	2H2L15	
Conjugate	Unconjugated	
Immunogen	Peptides corresponding to human PFKFB2 [1) aa490-aa505 2) aa6-aa22]	
Form	Liquid	
Concentration	0.5 mg/mL	
Purification	Protein A	
Storage buffer	PBS, pH 7.4	
Contains	0.09% sodium azide	
Storage conditions	Store at 4°C short term. For long term storage, store at -20°C, avoiding freeze/thaw cycles	
RRID	AB_2724996	

Applications	Tested Dilution	Publications
Western Blot (WB)	1:200	-


Product Specific Information

This antibody is predicted to react with Monkey, Dog, Pig, Cat.

Recombinant rabbit monoclonal antibodies are produced using in vitro expression systems. The expression systems are developed by cloning in the specific antibody DNA sequences from immunoreactive rabbits. Then, individual clones are screened to select the best candidates for production. The advantages of using recombinant rabbit monoclonal antibodies include: better specificity and sensitivity, lot-to-lot consistency, animal origin-free formulations, and broader immunoreactivity to diverse targets due to larger rabbit immune repertoire.

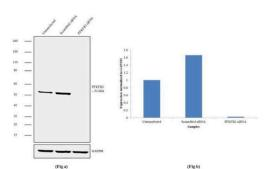
1

Product Images For PFKFB2 Recombinant Rabbit Monoclonal Antibody (2H2L15)



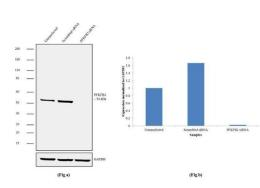
PFKFB2 Antibody (702447) in WB

Western blot analysis was performed on membrane enriched extracts (60 µg lysate) of LNCaP (Lane 1), DU 145 (Lane 2), Caco-2 (Lane 3) and T-47D (Lane 4). The blot was probed with Anti-PFKFB2 Recombinant Rabbit Monoclonal Antibody (Product # 702447, 1:200 dilution) and detected by chemiluminescence using Goat anti-Rabbit IgG (Heavy Chain) Superclonal[™] Secondary Antibody, HRP conjugate (Product # A27036, 1:4000 dilution). A ~54 kDa band corresponding to PFKFB2 was observed across the cell lines tested.



PFKFB2 Antibody (702447)

Antibody specificity was demonstrated by siRNA mediated knockdown of target protein. T-47D cells were transfected with PFKFB2 siRNA and decrease in signal intensity was observed in Western blot application using Anti-PFKFB2 Recombinant Rabbit Polyclonal Antibody (Product # 702447). {KD}



PFKFB2 Antibody (702447) in WB

Knockdown of PFKFB2 was achieved by transfecting T-47D cells with PFKFB2 specific siRNA (Silencer® select Product # s10355). Western blot analysis (Fig a) was performed using Whole cell extracts from the T-47D knockdown cells (Lane 3), non-specific scrambled siRNA transfected cells (Lane 2) and untransfected cells (Lane 1). The blots were probed with Anti-PFKFB2 Recombinant Rabbit Polyclonal Antibody (Product # 702447, 1:200 dilution) and Goat anti-Rabbit IgG (Heavy Chain) Superclonal[™] Secondary Antibody, HRP conjugate (Product # A27036, 1:4000 dilution). Densitometric analysis of this Western blot is shown in histogram (Fig b). Loss of signal upon siRNA mediated knock down confirms that antibody is specific to PFKFB2.

For Research Use Only. Not for use in diagnostic procedures. Not for resale without express authorization. Products are warranted to operate or perform substantially in conformance with published Product specifications in offect at the time of sale, as set forth in the Production documentation specifications and its accompanying package inserts ("Documentation"). No claim of suitability for use in applications regulated by FDA is made. The warranty provided herein is valid only when used by properly trained individuals. Unless otherwise stated in the Documentation, documentation, they are any tage of the product specifications in offect at the ime of sale bility for use in applications regulated by FDA is made. The warranty provided herein is valid only when used by properly trained individuals. Unless otherwise stated in the Documentation, they are any tage of the sample ("Listicative of the general type and quality of goods and does not represent that any Product will conform to such model or sample limited to one sample. No OTHER WARRANTES, EXPRESS OR INNELD, ARE GRANTED INCLUDING WITHOUT LIMITATION, IMPLIED WARRANTES SOF MAY PARTICULAR PURPOSE, OR NON INFRINGEMENT. BUYER'S SCLUSVE REMEDY FOR NON-CONFIGNING PRODUCTS DURING THE WARRANT WERKING TO REPAIR, REPLACE OR REFUND FOR THE NON-CONFORNING PRODUCTS (S) AT SELLENE'S SOL E OPTIOLSTION TO REPAIR, REPLACE OR REFUND FOR REFUND FOR THE RESULT OF (I) ACCIDENT, DISATER OR EVENT OF FORCE MAJEURE, INJUGUES, FAULT OR NEGLIGENCE O FOR BY BUYER'S ("UINSOF") A SELLENCE NOT OR WHICH THEY WERE NOT DESIGNED, OR (V) IMPROPER STORAGE AND HANDLING OF THE PRODUCTS AS THE RESULT OF (I) ACCIDENT, DISATER OR EVENT OF FORCE MAJEURE, ID ROBLICE OR OR BY BUYER'S ("UINSOF") A SELLENCE OR OR WHICH THEY WERE NOT DESIGNED, OR (V) IMPROPER STORAGE AND HANDLING OF THE PRODUCTS AS THE RESULT OF (I) ACCIDENT, DISATER OR EVENT OF FORCE MAJEURE, ID ROBLICE OR OR BY BUYER'S ("UINSOF") A SELLENCE OR OR WHICH THEY WERE NOT DESIGNED, OR (V) IMPROPER STORAGE AND HANDLING OF THE PRODUCTS NED HER

2