



Alpha-Smooth Muscle Actin Recombinant Rabbit Monoclonal **Antibody (BLR082G)**

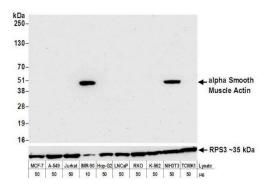
| Product Details | |
|------------------------|--|
| Size | 100 μL |
| Species Reactivity | Human, Mouse |
| Host/Isotype | Rabbit / IgG |
| Expression system | HEK293 cells |
| Class | Recombinant Monoclonal |
| Туре | Antibody |
| Clone | BLR082G |
| Conjugate | Unconjugated |
| Immunogen | A region between residue between 1 and 50 of human aortic smooth muscle actin. |
| Form | Liquid |
| Concentration | 100 μg/mL |
| Purification | purified |
| Storage buffer | BBS, pH 8.2, with 0.1% BSA |
| Contains | 0.09% sodium azide |
| Storage conditions | 2-8°C |
| RRID | AB_2926485 |

| Applications | Tested Dilution | Publications |
|---|-----------------|--------------|
| Western Blot (WB) | 1:1,000 | - |
| Immunohistochemistry (Paraffin) (IHC (P)) | 1:100-1:500 | - |
| Immunocytochemistry (ICC/IF) | 1:100-1:500 | - |

Product Specific Information

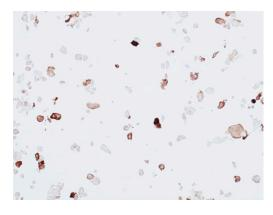
Epitope retrieval with citrate buffer pH6.0 is recommended for FFPE tissue sections.

Product Images For Alpha-Smooth Muscle Actin Recombinant Rabbit Monoclonal Antibody (BLR082G)



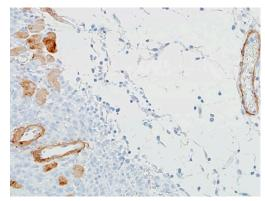
Alpha-Smooth Muscle Actin Antibody (MA5-44355) in WB

Western Blot of Alpha-Smooth Muscle Actin in whole cell lysate from MCF-7, A-549, Jurkat, IMR-90, Hep-G2, LNCaP, RKO, K-562, NIH 3T3, and TCMK-1 cells. Samples were treated with NETN lysis buffer, incubated with Alpha-Smooth Muscle Actin monoclonal antibody (Product # MA5-44356) at a dilution of 1:1000, followed by HRP-conjugated goat anti-rabbit IgG (exposure time of 30 seconds) Lower Panel: Rabbit anti-RPS3.



Alpha-Smooth Muscle Actin Antibody (MA5-44355) in ICC/IF

Immunocytochemistry analysis of Alpha-Smooth Muscle Actin in IMR-90 cells. Samples were incubated with Alpha-Smooth Muscle Actin monoclonal antibody (Product # MA5-44356) HRP-conjugated goat anti-rabbit IgG and DAB.



Alpha-Smooth Muscle Actin Antibody (MA5-44355) in IHC (P)

Immunohistochemistry analysis of Alpha-Smooth Muscle Actin in paraffinembedded colon carcinoma CT26. Samples were incubated with Alpha-Smooth Muscle Actin monoclonal antibody (Product # MA5-44356) followed by HRP-conjugated goat anti-rabbit IgG and DAB.

View more figures on thermofisher.com

For Research Use Only. Not for use in diagnostic procedures. Not for resale without express authorization. Products are warranted to operate or perform substantially in conformance with published Product specifications in effect at the time of sale, as set forth in the Production documentation specifications and/or accompanying package inserts ("Documentation,"). No claim of suitability for use in applications regulated by FDA is made. The warranty provided herein is valid only when used by properly trained individuals. Unless otherwise stated in the Documentation, this warranty is imitted to one year from date of shipment when the Product is subjected to normal, proper and intended usage. This warranty does not extend to anypone other than the Buyer. Any mode of sample increase in smerally illustrative of the general type and quality of goods and does not represent that any Product will conform to such model or sample. NO OTHER WARRANTIES, EXPRESS OR IMPLED, ARE GRANTED INCLUDING WITHOUT LIMITATION, IMPLIED WARRANTIES OF MERCHANTABILITY, FITNESS FOR ANY PARTICULAR PURPOSE, OR NON INFRINGEMENT.
BUYER'S EXCLUSIVE REMEDY FOR NON-CONFORMING PRODUCTS DURING THE WARRANTY PERIOD IS LIMITED TO REPAIR, REPLACE OR REFUND FOR REFUND