Performance guarenteed

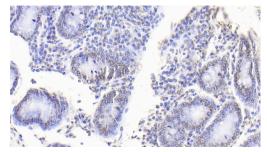
# **Histone H4 Polyclonal Antibody**

#### **Product Details**

Size	200 µL		
Species Reactivity	Bovine, Human		
Host/Isotype	Rabbit / IgG		
Class	Polyclonal		
Туре	Antibody		
Conjugate	Unconjugated		
Immunogen	Recombinant Bovine HIST1H4A protein, Met1-Gly103 (Accession #P62802)		
Form	Liquid		
Concentration	0.5 mg/mL		
Purification	Protein A		
Storage buffer	PBS, pH 7.4, with 50% glycerol		
Contains	0.05% Proclin 300		
Storage conditions	Store at 4°C short term. For long term storage, store at -20°C, avoiding freeze/thaw cycles.		

Applications	Tested Dilution	Publications
Western Blot (WB)	0.5-2 µg/mL	-
Immunohistochemistry (Paraffin) (IHC (P))	5-20 μg/mL	-


### Product Images For Histone H4 Polyclonal Antibody



#### Histone H4 Antibody (PA5-145359) in IHC (P)

Immunohistochemistry (Paraffin) analysis of Histone H4 in Bovine Small intestine Tissue. Samples were incubated in Histone H4 polyclonal antibody (Product # PA5-145359) using a dilution of 20 g/mL followed by HRP-Linked Caprine Anti-Rabbit IgG at a dilution of 2  $\mu$ g/mL and DAB staining.

1

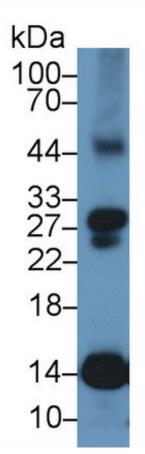


#### Histone H4 Antibody (PA5-145359) in WB

Western blot analysis of Histone H4 in Human Hela cell lysate. Samples were incubated with Histone H4 polyclonal antibody (Product # PA5-145359) using a dilution of 0.2  $\mu$ g/mL followed by HRP-Linked Caprine Anti-Rabbit IgG secondary antibody at a dilution of 0.2  $\mu$ g/mL.

#### Histone H4 Antibody (PA5-145359) in WB

Western blot analysis of Histone H4 in Bovine Spleen lysate. Samples were incubated with Histone H4 polyclonal antibody (Product # PA5-145359) using a dilution of 0.2  $\mu$ g/mL followed by HRP-Linked Caprine Anti-Rabbit IgG secondary antibody at a dilution of 0.2  $\mu$ g/mL.



## View more figures on thermofisher.com

For Research Use Only. Not for use in diagnostic procedures. Not for resale without express authorization. Products are warranted to operate or perform substantially in conformance with published Product specifications in effect at the time of sale, as set forth in the Production documentation, specifications and/or accompanying package inserts ("Documentation"). No claim of suitability for use in applications regulated by FDA is made. The warranty provided herein is valid only when used by properly trained individuals. Unless otherwise stated in the Documentation, this warranty is limited to one year from date of shipment when the Product is subjected to normal, proper and intended usage. This warranty does not extend to anyone other than the Buyer. Any model or sample furnished to Buyer is merely illustrate of the general type and quality of goods and does not represent that any Product will conform to such model or sample. No OTHER WARRANTIES, EXPRESS OR IMPLED, ARER CRANTED INCLUDING WITHOUT LIMITATION, IMPLED WARRANTIES OF MERCHANTABILITY. THRESS FOR ANY PARTICULAR PURPROSE, OR NON INFRINGEMENT. BUYER'S EXCLUSIVE REMEDY FOR NON-CONFORMING PRODUCTS OUTING THE WARRANTY PERIOD IS UNITED TO REPAIR, REPLACEMENT OF OR REFUND FOR THE NON-CONFORMING PRODUCTS) AS THERE SON OBLIGATION TO FORCE MAJEURE, (II) MISUSE, FAULT OR NEGLIGENCE OF OR BY BUYER, (III) USE OF THE NON-CONFORMING PRODUCTS). A MANNER FOR EVENT OF FOR CEMALURE, (III) MISUSE, FAULT OR NEGLIGENCE OF OR BY BUYER, (III) USE OF THE PRODUCTS. UNA MANNER FOR WHICH THEY WERE NOT DESIGNED, OR (IV) IMPROPER STORAGE AND HANDLING OF THE PRODUCTS. Unass otherwise expressis stated on the Product or in the documentation accompanying the Product, the Product is intended for research only and is not to be used for any other purpose, including without limitation, unauthorized commercial uses, in vitro diagnostic uses, ex vivo or in vivo thrapeutic uses, or any type of consumption by or application to human or animals.