Performance guarenteed'



Product Details

Size	100 µL	
Species Reactivity	Human, Rat	
Host/Isotype	Rabbit / IgG	
Class	Polyclonal	
Туре	Antibody	
Conjugate	Unconjugated	
Immunogen	Recombinant fragment corresponding to a region within amino acids 1 and 153 of Human ARPC5L	
Form	Liquid	
Concentration	1 mg/mL	
Purification	Antigen affinity chromatography	
Storage buffer	0.1M tris glycine, pH 7, with 20% glycerol	
Contains	0.01% thimerosal	
Storage conditions	Store at 4°C short term. For long term storage, store at -20°C, avoiding freeze/thaw cycles.	
RRID	AB_2549227	

Applications	Tested Dilution	Publications
Western Blot (WB)	1:500-1:3,000	-
Immunohistochemistry (Paraffin) (IHC (P))	1:100-1:1,000	-

Product Specific Information

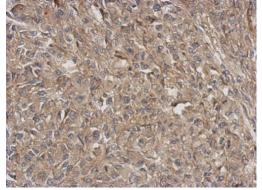
Recommended positive controls: U87-MG.

Predicted reactivity: Mouse (96%), Rat (94%), Pig (99%), Bovine (98%).

Store product as a concentrated solution. Centrifuge briefly prior to opening the vial.

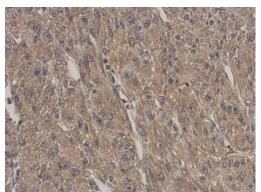
1

Product Images For ARPC5L Polyclonal Antibody



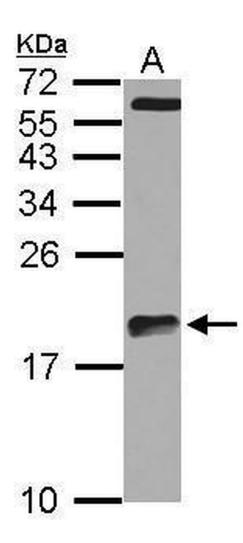
ARPC5L Antibody (PA5-31754) in IHC (P)

Immunohistochemical analysis of paraffin-embedded RT2 xenograft, using ARPC5L (Product # PA5-31754) antibody at 1:500 dilution. Antigen Retrieval: EDTA based buffer, pH 8.0, 15 min.



ARPC5L Antibody (PA5-31754) in IHC (P)

Immunohistochemical analysis of paraffin-embedded U87 xenograft, using ARPC5L (Product # PA5-31754) antibody at 1:500 dilution. Antigen Retrieval: EDTA based buffer, pH 8.0, 15 min.



ARPC5L Antibody (PA5-31754) in WB

Western Blot using ARPC5L Polyclonal Antibody (Product # PA5-31754). Sample (30 µg of whole cell lysate). Lane A: U87-MG . 15% SDS PAGE. ARPC5L Polyclonal Antibody (Product # PA5-31754) diluted at 1:1,000. For Research Use Only. Not for use in diagnostic procedures. Not for resale without express authorization. Products are warranted to operate or perform substantially in conformance with published Product specifications in effect at the time of sale, as set forth in the Production documentation, specifications and/or accompanying package inserts ("Documentation"). No claim of suitability for use in applications regulated by FDA is made. The warranty provided herein is valid only when used by properly trained individuals. Unless otherwise stated in the Documentation, this warranty is limited to one year from date of shipment when the Product is subjected to normal, proper and intended usage. This warranty does not extend to anyone other than the Buyer. Any model or sample furnished to Buyer is merely illustrate of the general type and quality of goods and does not represent that any Product will conform to such model or sample. No OTHER WARRANTIES, EXPRESS OR IMPLED, ARER CRANTED INCLUDING WITHOUT LIMITATION, IMPLED WARRANTIES OF MERCHANTABILITY. THRESS FOR ANY PARTICULAR PURPROSE, OR NON INFRINGEMENT. BUYER'S EXCLUSIVE REMEDY FOR NON-CONFORMING PRODUCTS OUTING THE WARRANTY PERIOD IS UNITED TO REPAIR, REPLACEMENT OF OR REFUND FOR THE NON-CONFORMING PRODUCTS) AS THERE SON OBLIGATION TO FORCE MAJEURE, (II) MISUSE, FAULT OR NEGLIGENCE OF OR BY BUYER, (III) USE OF THE NON-CONFORMING PRODUCTS). A MANNER FOR EVENT OF FOR CEMALURE, (III) MISUSE, FAULT OR NEGLIGENCE OF OR BY BUYER, (III) USE OF THE PRODUCTS. UNA MANNER FOR WHICH THEY WERE NOT DESIGNED, OR (IV) IMPROPER STORAGE AND HANDLING OF THE PRODUCTS. Unass otherwise expressis stated on the Product or in the documentation accompanying the Product, the Product is intended for research only and is not to be used for any other purpose, including without limitation, unauthorized commercial uses, in vitro diagnostic uses, ex vivo or in vivo threapeutic uses, or any type of consumption by or application to human or animals.