Performance guarenteed



Product Details

Size	100 μL		
Species Reactivity	Human, Mouse, Rat		
Host/Isotype	Rabbit / IgG		
Class	Polyclonal		
Туре	Antibody		
Conjugate	Unconjugated		
Immunogen	Recombinant protein corresponding to Human B4GALNT1		
Form	Liquid		
Concentration	0.2 mg/mL		
Purification	Antigen affinity chromatography		
Storage buffer	PBS, pH 7.2, with 40% glycerol		
Contains	0.02% sodium azide		
Storage conditions	Store at 4°C short term. For long term storage, store at -20°C, avoiding freeze/thaw cycles.		
RRID	AB 2638433		

Applications	Tested Dilution	Publications
Western Blot (WB)	0.04-0.4 µg/mL	-
Immunohistochemistry (IHC)	1:50-1:200	-

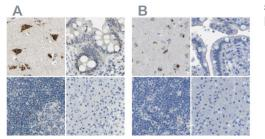
Product Specific Information

Immunogen sequence: LAPEPRYAHI PVRIKEQVVG LLAWNNCSCE SSGGGLPLPF QKQVRAIDLT KAFDPAELRA ASATREQEFQ AFLSRSQSPA DQLLIAPANS PLQYPLQGVE VQPLRSILVP GLSLQAASGQ E

Highest antigen sequence identity to the following orthologs: Mouse - 86%, Rat - 84%.

1

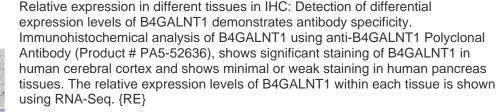
Product Images For B4GALNT1 Polyclonal Antibody

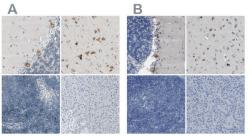


B4GALNT1 Antibody (PA5-52636) in IHC

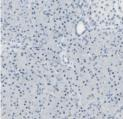
Immunohistochemical staining of B4GALNT1 in human cerebral cortex, colon, lymph node and pancreas using B4GALNT1 Polyclonal Antibody (Product # PA5-52636) (A) shows similar protein distribution across tissues to an independent B4GALNT1 Polyclonal Antibody (B).

B4GALNT1 Antibody (PA5-52636)









B4GALNT1 in Cerebral cortex

B4GALNT1 in Pancreas

4





8 12 16 20

B4GALNT1 Antibody (PA5-52636) in IHC

Immunohistochemical staining of B4GALNT1 in human cerebral cortex and pancreas tissues using B4GALNT1 Polyclonal Antibody (Product # PA5-52636). Corresponding B4GALNT1 RNA-seq data are presented for the same tissues.

View more figures on thermofisher.com

For Research Use Only. Not for use in diagnostic procedures. Not for resale without express authorization, Products are warranted to operate or perform substantially in conformance with published Product specifications in effect at the time of sale, as set forth in the Production documentation, specifications and/or accompanying package inserts ("Documentation"). No claim of suitability for use in applications regulated by FDA is made. The warranty provided herein is valid only when used by properly trained individuals. Unlikes otherwise stated in the Documentation, this warranty be and quality of goods and does not represent that any Product will conform to such model or sample (unliked use). This warranty bes not textend to anyone other than the Buyer. Any model or sample (unliked to Buyer is merely illustrative) of the general type and quality of goods and does not represent that any Product will conform to such model or sample. No OTHER WARRANTES, EXPRESS OR INPLED, ARE GRANTED INCLUDING WITHOUT LIMITATION, IMPLIED WARRANTES OF MERCHANTABILITY, FITHESS FOR ANY PARTICULAR PURPOSE, OR NON INFRINCEMENT. BUYER'S SCI. UNLIVES TEMEORY FOR NON-CONFERNING PRODUCTS DURING THE WARRANT PERIOD IS LIMITED TO REPAIR. REPLACE CREMENT OF OR REPLAND FOR INVENSES OLE OPTION. THERE IS NO BUIGATION TO REPLAR, REPLACE OR REFUND FOR THE NON-CONFERNING PRODUCTS SOLE OPTION. THERE IS NO BUIGATION TO REPLAR, REPLACE OR REFUND FOR THE NON-CONFERNING PRODUCTS SOLE OPTION. THERE IS NO BUIGATION TO PERPAR. REPLACE COR OR BY BUYER', (III) USE OF THE PRODUCTS IN A MANNER FOR WHICH THEY WERE NOT DESIGNED, OR (IV) IMPROPER STORAGE AND HANDULLO IN THE RESULT OF (I) ACCIDENT, DISASTER OR EVENT OF FORCE MAJEURE, (III) USE OF THE PRODUCTS IN A MANNER FOR WHICH THEY WERE NOT DESIGNED, OR (IV) IMPROPER STORAGE AND HANDULGO THE PRODUCTS. Unless otherwise expressly stated on the Product or in the documentation or campaing.

2