

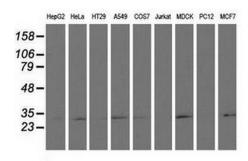


RASD2 Monoclonal Antibody (OTI1G1)

Product Details		
Size	100 μL	
Species Reactivity	Dog, Human	
Host/Isotype	Mouse / IgG2a	
Class	Monoclonal	
Туре	Antibody	
Clone	OTI1G1	
Conjugate	Unconjugated	
Immunogen	Full length human recombinant protein of RASD2 produced in HEK293T cell	
Form	Liquid	
Concentration	0.66 mg/mL	
Purification	Affinity Chromatography	
Storage buffer	PBS, pH 7.3, with 1% BSA, 50% glycerol	
Contains	0.02% sodium azide	
Storage conditions	-20° C, Avoid Freeze/Thaw Cycles	
RRID	AB_2723559	

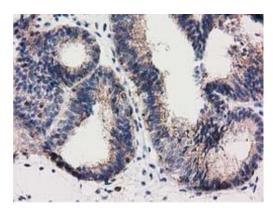
Applications	Tested Dilution	Publications
Western Blot (WB)	1:500-1:2,000	-
Immunohistochemistry (Paraffin) (IHC (P))	1:150	-
Flow Cytometry (Flow)	1:100	-

Product Images For RASD2 Monoclonal Antibody (OTI1G1)



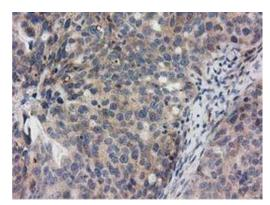
RASD2 Antibody (MA5-25305) in WB

Western blot analysis of RASD2 in HepG2, HeLa, HT29, A549, COS7, Jurkat, MDCK, PC12, MCF7 cells using 35 µg per lane. Samples were probed with RASD2 (Product # MA5-25305) monoclonal antibody.



RASD2 Antibody (MA5-25305) in IHC (P)

Immunohistochemical analysis of RASD2 in paraffin-embedded adenocarcinoma of human endometrium tissue using a RASD2 monoclonal antibody (Product # MA5-25305) at a dilution of 1:500.



RASD2 Antibody (MA5-25305) in IHC (P)

Immunohistochemical analysis of RASD2 in paraffin-embedded adenocarcinoma of human ovary tissue using a RASD2 monoclonal antibody (Product # MA5-25305) at a dilution of 1:2000.

View more figures on thermofisher.com

For Research Use Only, Not for use in diagnostic procedures. Not for resale without express authorization, Products are warranted to operate or perform substantially in conformance with published Product specifications in effect at the time of sale, as set forth in the Production obcumentation, specifications and/or accompanying package inserts ("Documentation"). No claim of suitability for use in applications regulated by FDA is made. The warranty provided herein is valid only when used by properly trained individuals. Unless of substantially in the Documentation, this warranty is imited to one year from date of shipment when the Product is subjected to normal, proper and intended usage. This warranty does not extend to anyone other than the Buyer. Any model or sample furnished to Buyer is merely illustrative of the general type and quality of goods and does not represent that any Product will conform to such model or sample. NO OTHER WARRANTIES, EXPRESS OR IMPLED, ARE GRANTED INCLUDING WITHOUT LIMITATION, IMPLED WARRANTIES OF MERCHANTABILITY, FITNESS FOR ANY PARTICULAR PURPOSE, OR NON INFRINGEMENT.

BUYER'S EXCLUSIVE REMEDY FOR NON-CORPORMING PRODUCTS DURING THE WARRANTY PERFIGIO IS LIMITED. ACCEDENT OF OR REFUND FOR THE NON-CONFORMING PRODUCTS OF NON-INTERS IN SOLICION TO REPAIR, REPLACE OR REFUND FOR THE NON-CONFORMING PRODUCTS, AT SELLER'S SOLE OPTION. THERE IS NO AGAIN TO TO REPAIR, REPLACE OR REFUND FOR THE NON-CONFORMING PRODUCTS OF THE PRODUCTS OF THE PRODUCTS AS THE RESULT OF (I) ACCIDENT, DISASTER OR EVENT OF FORCE MAJEURE, (II) MISUSE, FAULT OR NEGLIGENCE OF OR BY BUYER, (III) USE OF THE PRODUCTS IN A MANNER FOR WHICH THEY WERE NOT DESIGNED, OR (IV) IMPROPER STORAGE AND HANDLING OF THE PRODUCTS. Unless otherwise expressly stated on the Product or in the documentation accompanying the Product, the Product is intended for research only and is not to be used for any other purpose, including without limitation, unauthorized commercial uses, in vitro diagnostic uses, or vivy or in vivo therapeutic uses,