Performance guarenteed'

# SPR Monoclonal Antibody (OTI4F5)


# **Product Details**

Size	100 μL
Species Reactivity	Human, Rat
Host/Isotype	Mouse / IgG1
Class	Monoclonal
Туре	Antibody
Clone	OTI4F5
Conjugate	Unconjugated
Immunogen	Full length human recombinant protein of SPR produced in HEK293T cell
Form	Liquid
Concentration	0.31 mg/mL
Purification	Affinity Chromatography
Storage buffer	PBS, pH 7.3, with 1% BSA, 50% glycerol
Contains	0.02% sodium azide
Storage conditions	-20° C, Avoid Freeze/Thaw Cycles
RRID	AB_2725411

Applications	Tested Dilution	Publications
Western Blot (WB)	1:500-1:2,000	-
Immunohistochemistry (Paraffin) (IHC (P))	1:150	-
Immunocytochemistry (ICC/IF)	1:100	-
Flow Cytometry (Flow)	1:100	-

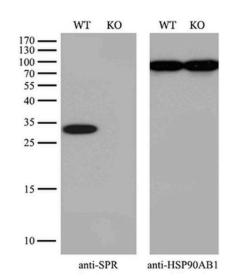
1

# Product Images For SPR Monoclonal Antibody (OTI4F5)



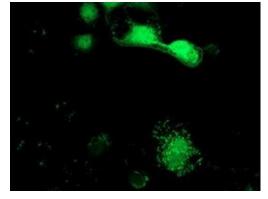
## SPR Antibody (MA5-25308) in WB

Western blot analysis of SPR in HepG2, HeLa, SVT2, A549, COS7, Jurkat, MDCK, PC12, MCF7 cells using 35 µg per lane. Samples were probed with SPR (Product # MA5-25308) monoclonal antibody.



#### SPR Antibody (MA5-25308)

Antibody specificity was demonstrated by CRISPR-Cas9 mediated knockout of target protein. Loss of signal was observed for target protein in SPR knockout (KO) HeLa cell line using Anti-SPR Monoclonal Antibody (OTI4F5) (Product # MA5-25308). {KO}



#### SPR Antibody (MA5-25308) in ICC/IF

Immunofluorescent analysis of SPR in COS7 cells. Cells were transfected with a plasmid overexpressing SPR and probed with a SPR monoclonal antibody (Product # MA5-25308).

### View more figures on thermofisher.com

For Research Use Only. Not for use in diagnostic procedures. Not for resale without express authorization. Products are warranted to operate or perform substantially in conformance with published Product specifications in effect at the time of sale, as set forth in the Production documentation, specifications and effects are used to a sample function. The autranty provided herein is valid only when used by properly trained individuals. Unless otherwise stated in the Documentation, this warranty is subjected to normal, proper and intended usage. This warranty does not extend to anyone other than the Buyer. Any model or sample furnished to Buyer is merely illustrative of the general type and quality of goods and does not represent that any Product will conform to such model or sample. NO OTHER WARRANTES, EXPRESS OR INVELD, VAR GRANTED INCLUDING WITHOUT LIMITATION, IMPLIED WARRANTES OF MERCHANTABILITY, FITNESS FOR ANY PARTICLAR PURPOSE, OR NON INFRINGEMENT. BUYER'S EXCLUSIVE ENERGY FOR NON-CORRING PRODUCTS JUNING THE WARRANTES NO EPERION DIS LIMITED TO REPAIR, REPLACE OR REFUND FOR THE NON-CONFORMING PRODUCTS SOLEN OF THE WARRANTES NO FOR CONCURS UNING THE WARRANTES NO FOR CONCURS UNING THE WARRANTES NO FOR CONCURS UNING THE WARRANTES NO FOR CONCURS AS THE RESULT OF (I) ACCIDENT, DISASTER OR EVENT OF FORCE MAJEURE, (II) MISUSE, FAULT OR NEGLIGENCE OF OR BY BUYER, (III) USE OF THE PRODUCTS IN A MANNER FOR WHICH THEY WERE NOT DESIGNED, OR (IV) IMPROPER STORAGE AND HANDLING OF THE PRODUCTS. Unless otherwise expressly stated on the Product or in the documentation accompanying the Product is intended for research only and is not to be used for any other purpose, including without limitation, unauthorizad commercial uses, in vitro diagnostic uses, or wir y for e documentation accompanying the Product is intended for research only and is not to be used for any other purpose, including without limitation, unauthorizad commercial uses, in vitro diagnostic uses, or wiry tore of consumption to human or animals.

2