



# **FUT4 Monoclonal Antibody (6B11B4)**

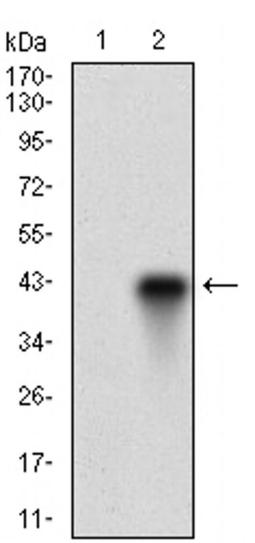
<b>Product Details</b>			
Size	100 μL		
Species Reactivity	Human		
Host/Isotype	Mouse / IgG2b		
Class	Monoclonal		
Туре	Antibody		
Clone	6B11B4		
Conjugate	Unconjugated		
Immunogen	Purified recombinant fragment of human FUT4 (AA: 199-302) expressed in E. coli.		
Form	Liquid		
Concentration	1 mg/mL		
Purification	Protein G		
Storage buffer	PBS		
Contains	0.05% sodium azide		
Storage conditions	Store at 4°C short term. For long term storage, store at -20°C, avoiding freeze/thaw cycles.		
RRID	AB_2787360		

Applications	Tested Dilution	Publications
Western Blot (WB)	1:500-1:2,000	-
ELISA (ELISA)	1:10,000	-

### **Product Specific Information**

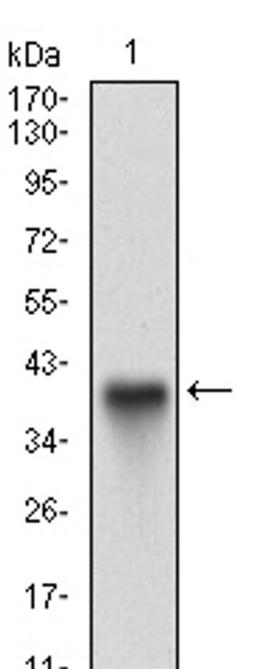
MA5-31736 has been tested in indirect ELISA.

**Product Images For FUT4 Monoclonal Antibody (6B11B4)** 



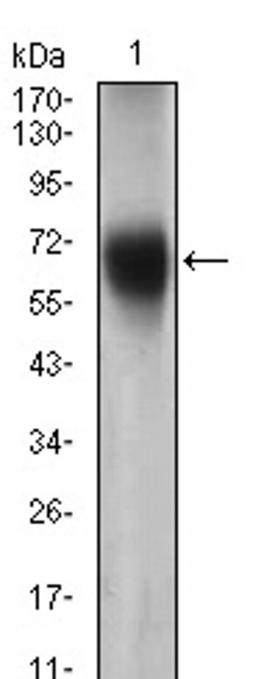
FUT4 Antibody (MA5-31736) in WB

Western blot analysis of CD15 in HEK293 (1) and FUT4 cell lysate. Samples were incubated with CD15 monoclonal antibody (Product # MA5-31736) using a dilution of 1:500-1:2000.



# FUT4 Antibody (MA5-31736) in WB

Western blot analysis of CD15 in human FUT4 recombinant protein. Sample was incubated with CD15 monoclonal antibody (Product # MA5-31736) using a dilution of 1:500-1:2000.



#### FUT4 Antibody (MA5-31736) in WB

Western blot analysis of CD15 in Jurkat cell lysate. Sample was incubated with CD15 monoclonal antibody (Product # MA5-31736) using a dilution of 1:500-1: 2000.

## View more figures on thermofisher.com

For Research Use Only. Not for use in diagnostic procedures. Not for resale without express authorization. Products are warranted to operate or perform substantially in conformance with published Product specifications in effect at the time of sale, as set forth in the Production documentation, specifications and/or accompanying package inserts ("Documentation,"). No claim of suitability for use in applications regulated by EDA is made. The warranty provided herein is valid only when used by properly trained individuals. Unless otherwise stated in the Documentation, this warranty is imited to one year from date of shipment when the Product is subjected to normal, proper and intended usage. This warranty does not extend to anyone other than the Buyer. Any model or sample furnished to Buyer is merely illustrative of the general type and quality of goods and does not represent that any Product will conform to such model or sample. NO OTHER WARRANTIES, EXPRESS OR IMPLED, ARE GRANTED INCLUDING WITHOUT LIMITATION, IMPLIED WARRANTIES OF MERCHANTABILITY, ETITIESS FOR ANY PARTICULAR PURPOSE, OR NON INFRINGEMENT.

BUYER'S EXCLUSIVE REMEDY FOR NON-CONFORMING PRODUCTS DURING THE WARRANTY PERIOD IS LIMITED AND PRODUCTS OF REFUND FOR THE NON-CONFORMING PRODUCTS, AT SELLER'S SOLE OPTION. THERE IS NO OBLIGATION TO REPAIR, REPLACE OR REFUND FOR PRODUCTS AT HE RESULT OF (I) ACCIDENT, DISASTER OR EVENT OF FORCE MAJEURE, (II) MISUSE, FAULT OR NEGLIGENCE OF OR BY BUYER, (III) USE OF THE PRODUCTS IN A MANNER FOR WHITH THEY WERE NOT DESIGNED, OR (IV) IMPROPER STORAGE AND HANDLING OF THE PRODUCTS. Unless otherwise expressly stated on the Product or in the documentation accompanying the Product, the Product is intended for research only and is not to be used for any other purpose, including without limitation, unauthorized commercial uses, in vitro diagnostic uses, or vivo or in vivo therapeutic uses, or vivo or in vivo therap