



Phospho-HCN1 (Ser846) Polyclonal Antibody

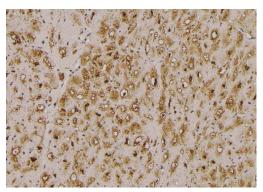
Product Details		
Size	100 μL	
Species Reactivity	Human, Mouse, Rat	
Host/Isotype	Rabbit / IgG	
Class	Polyclonal	
Туре	Antibody	
Conjugate	Unconjugated	
Immunogen	A synthesized peptide derived from human HCN1(Accession O60741), corresponding to amino acid residues around phosphorylated Ser846.	
Form	Liquid	
Concentration	1 mg/mL	
Purification	sequential chromatography	
Storage buffer	PBS, pH 7.4, with 50% glycerol	
Contains	0.02% sodium azide	
Storage conditions	-20°C	
RRID	AB_2816744	

Applications	Tested Dilution	Publications
Western Blot (WB)	1:500-1:2,000	-
Immunohistochemistry (Paraffin) (IHC (P))	1:50-1:200	-

Product Specific Information

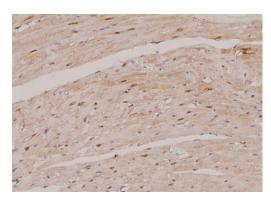
Antibody detects endogenous levels of HCN1 only when phosphorylated at Ser846.

Product Images For Phospho-HCN1 (Ser846) Polyclonal Antibody



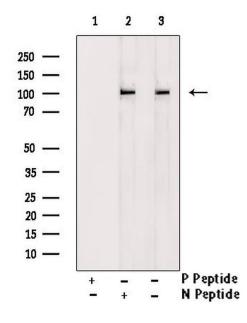
Phospho-HCN1 (Ser846) Antibody (PA5-105316) in IHC (P)

Immunohistochemistry analysis of paraffin-embedded Phospho-HCN1 (Ser846) in human heart tissue sections. Antigen retrieval was performed using citrate buffer. Samples were blocked with blocking buffer (1.5 hr, 22°C), incubated with Phospho-HCN1 (Ser846) polyclonal antibody (Product # PA5-105316) using a dilution of 1:100 (1.5 hr, 22°C), followed by HRP conjugated goat anti-rabbit.



Phospho-HCN1 (Ser846) Antibody (PA5-105316) in IHC (P)

Immunohistochemistry analysis of paraffin-embedded Phospho-HCN1 (Ser846) in rat heart tissue sections. Antigen retrieval was performed using citrate buffer. Samples were blocked with blocking buffer (1.5 hr, 22°C), incubated with Phospho-HCN1 (Ser846) polyclonal antibody (Product # PA5-105316) using a dilution of 1:100 (1.5 hr, 22°C), followed by HRP conjugated goat anti-rabbit.



Phospho-HCN1 (Ser846) Antibody (PA5-105316) in WB

Western blot analysis of Phospho-HCN1 (Ser846) in mouse brain tissue (Lane 1: treated with phospho-blocking peptide; Lane 2: treated with non-phospho-blocking peptide). Samples were incubated with Phospho-HCN1 (Ser846) polyclonal antibody (Product # PA5-105316).

View more figures on thermofisher.com

For Research Use Only. Not for use in diagnostic procedures. Not for resale without express authorization. Products are warranted to operate or perform substantially in conformance with published Product specifications in effect at the time of sale, as set forth in the Production documentation, specifications and/or accompanying package inserts ("Documentation"). No claim of suitability for use in applications regulated by FDA is made. The warranty provided herein is valid only when used by properly trained individuals. Unless otherwise stated in the Documentation, this warranty is limited to one year from date of shipment when the Product is subjected to normal, proper and intended usage. This warranty does not extend to anyone other than the Buyer. Any model or sample furnished to Buyer is merely illustrative of the general type and quality of goods and does not represent that any Product will conform to such model or sample. NO OTHER WARRANTIES, PERFESS OR IMPLED MARRANTIES, OF MERCHANTABILITY, FITNESS FOR MAY PARTICULAR PURPOSE, CR NON INFRINGEMENT.
BUYER'S EXCLUSIVE REMEDY FOR NON-CONFORMING PRODUCTS DURING THE WARRANTY PERIOD IS LIMITED TO REPAIR, REPLACEMENT OF OR REFUND FOR THE NON-CONFORMING PRODUCT(S) AT SELLER'S SOLE OPTION. THERE IS NO OBLIGATION TO REPAIR, REPLACE OR REFUND FOR PRODUCTS AS THE RESULT OF (I) ACCIDENT, DISASTER OR EVENT OF FORCE MAJEURE, (II) MISUSE, FAULT OR NEGLIGENCE OF OR BY BUYER, (III) USE OF THE PRODUCTS IN A MANNER FOR WHICH THEY WERE NOT DESIGNED, OR (IV) IMPROPER STORAGE AND HANDLING OF THE PRODUCTS. Unless otherwise expressly stated on the Product or in the documentation accompanying the Product, the Product is intended for research only and is not to be used for any other purpose, including without limitation, unauthorized commercial uses, in vitro diagnostic uses, or vivo or in vivo therapeutic uses, or any type of consumption by or application to human or animals.