



Occludin Polyclonal Antibody

Product Details	
Size	100 μg
Species Reactivity	Human, Mouse, Rat
Published Species	Rat, Human
Host/Isotype	Rabbit / IgG
Class	Polyclonal
Туре	Antibody
Conjugate	Unconjugated
Immunogen	A 15 amino acid peptide from near the carboxy terminus of human OCLN.
Form	Liquid
Concentration	1 mg/mL
Purification	Antigen affinity chromatography
Storage buffer	PBS
Contains	0.02% sodium azide
Storage conditions	Maintain refrigerated at 2-8°C for up to 3 months. For long term storage store at -20°C
RRID	AB_11154303

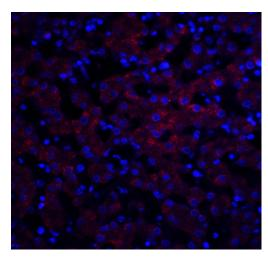
Applications	Tested Dilution	Publications
Western Blot (WB)	1 μg/mL	3 Publications
Immunohistochemistry (IHC)	2.5 μg/mL	1 Publication

Product Specific Information

A suggested positive control is human liver tissue lysate.

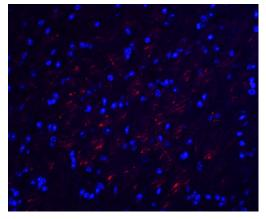
PA5-20755 can be used with blocking peptide PEP-0869.

Product Images For Occludin Polyclonal Antibody



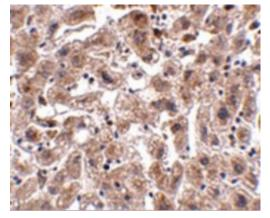
Occludin Antibody (PA5-20755) in IHC

Immunofluorescence of OCLN in human liver tissue with Occludin Polyclonal Antibody (Product # PA5-20755) at 20 µg/mL. Red: OCLN Blue: DAPI staining



Occludin Antibody (PA5-20755) in IHC

Immunofluorescence of OCLN in mouse brain tissue with Occludin Polyclonal Antibody (Product # PA5-20755) at 20 μ g/mL. Red: OCLN Blue: DAPI staining



Occludin Antibody (PA5-20755) in IHC

Immunohistochemistry of OCLN in human liver tissue with Occludin Polyclonal Antibody (Product # PA5-20755) at 2.5 µg/mL.

View more figures on thermofisher.com

□ 4 References

Western Blot (3)

Folia morphologica

Curcumin reduces blood-nerve barrier abnormalities and cytotoxicity to endothelial cells and pericytes induced by cisplatin.

"PA5-20755 was used in Western Blotting to investigate if cisplatin causes blood-nerve barrier disruption in the nerves and might result in neuropathy."

Authors: Kobutree P,Tothonglor A,Roumwong A,Jindatip D,Agthong S

Year 2023

Species Human

Dilution 1:200

Pharmaceutics

Blood-Brain Barrier Permeability: Is 5-Hydroxytryptamine Receptor Type 4 a Game Changer?

"Published figure using Occludin polyclonal antibody (Product # PA5-20755) in Western Blot" Authors: Becker G,Da Silva S,Sabo AN,Antal MC,Kemmel V,Monassier L

Year 2021

Species Human

View more WB references on thermofisher.com

Immunohistochemistry (1)

Scientific reports

Transcriptomic profiles reveal differences in zinc metabolism, inflammation, and tight junction proteins in duodenum from cholesterol gallstone subjects.

"PA5-20755 was used in Immunohistochemistry-immunofluorescence to identify the role of the small intestine in GSD pathogenesis."

Authors: Riveras E,Azocar L,Moyano TC,Ocares M,Molina H,Romero D,Roa JC,Valbuena JR,Gutiérrez RA,Miquel JF

Year 2020

Species Human

Dilution 1:100

For Research Use Only, Not for use in diagnostic procedures. Not for resale without express authorization, Products are warranted to operate or perform substantially in conformance with published Product specifications in effect at the time of sale, as set forth in the Production documentation specifications and/or accompanying package interests ("Documentations"). No claim of suitability for use in applications regulated by FDA is made. The warranty provided herein is valid herein is valid only when used by properly trained individuals. Unless otherwise stated in the Documentation, this warranty is product in the product is subjected to normal, proper and intended usage. This warranty does not extend to anyone other than the Buyer. Any model or sample furnished to Buyer is merely illustrative of the general type and quality of goods and does not represent that any Product will conform to such model or sample. NO OTHER WARRANTIES, EXPRESS OR IMPLED, ARE GRANTED INCLUDING WITHOUT LIMITATION, IMPLIED WARRANTIES OF MERCHANTABILITY, FITNESS FOR ANY PARTICULAR PURPOSE, OR NON INFRINGEMENT.

BUYER'S EXCLUSIVE REMEDY FOR NON-CONFORMING PRODUCTS DURING THE WARRANTY PERIOD IS LIMITED TO REPAIR, REPLACEMENT OF OR REFUND FOR THE NON-CONFORMING PRODUCTS, AT SELLER'S SOLE OPTION. THERE IS NO BELIGATION TO REPAIR, REPLACE OR REFUND FOR THE NON-CONFORMING PRODUCTS AS THE RESULT OF (I) ACCIDENT, DISASTER OR EVENT OF FORCE MAJEURE, (III) MISUSE, FAULT OR NEGLIGENCE OF OR BY BUYER, (III) USE OF THE PRODUCTS IN A MANNER FOR WHICH THEY WERE NOT DESIGNED, OR (IV) IMPROPER STORAGE AND HANDLING OF THE PRODUCTS. Unless otherwise expressly stated on the Product of inthe documentation ascoring the Product, the Product is intended for research only and is not to be used for any other purpose, including without limitation, unauthorized commercial uses, in vitro diagnostic uses, or vivo or in vivo therapeutic uses, or any type of consumption by or application to human or animals.