Performance guarenteed'

ERH Polyclonal Antibody

Product Details

Size	100 µL
Species Reactivity	Human, Mouse
Host/Isotype	Rabbit / IgG
Class	Polyclonal
Туре	Antibody
Conjugate	Unconjugated
Immunogen	Recombinant protein fragment contain a sequence corresponding to a region within amino acids 1 and 86 (P84090) of ERH
Form	Liquid
Concentration	0.79 mg/mL
Purification	Antigen affinity chromatography
Storage buffer	0.1M tris glycine, pH 7, with 10% glycerol
Contains	0.01% thimerosal
Storage conditions	Store at 4°C short term. For long term storage, store at -20°C, avoiding freeze/thaw cycles.
RRID	AB_11155225

Applications	Tested Dilution	Publications
Western Blot (WB)	1:500-1:3,000	-
Immunohistochemistry (Paraffin) (IHC (P))	1:100-1:1,000	-

Product Specific Information

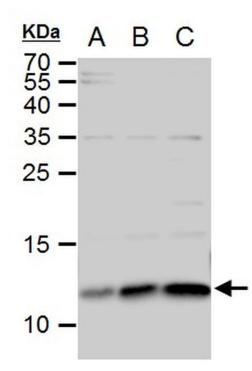
Recommended positive controls: A549, H1299, HCT116, mouse brain.

Predicted reactivity: Mouse (100%), Rat (100%), Zebrafish (99%), Xenopus laevis (100%), Pig (100%), Chicken (98%), Rhesus Monkey (100%), Bovine (100%).

Store product as a concentrated solution. Centrifuge briefly prior to opening the vial.

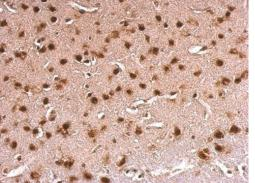
1

Product Images For ERH Polyclonal Antibody



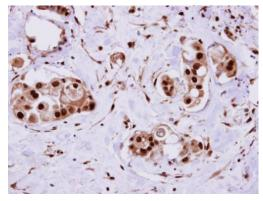
ERH Antibody (PA5-21388) in WB

ERH Polyclonal Antibody detects ERH protein by western blot analysis. A. 30 µg A549 whole cell extract. B. 30 µg H1299 whole cell extract. C. 30 µg HCT116 whole cell extract.15 % SDS-PAGE. ERH Polyclonal Antibody (Product # PA5-21388) dilution: 1:500.



ERH Antibody (PA5-21388) in IHC (P)

ERH Polyclonal Antibody detects ERH protein at nucleus on mouse fore brain by immunohistochemical analysis. Sample: Paraffin-embedded mouse fore brain. ERH Polyclonal Antibody (Product # PA5-21388) dilution: 1:500. Antigen Retrieval: EDTA based buffer, pH 8.0, 15 min.



ERH Antibody (PA5-21388) in IHC (P)

ERH Polyclonal Antibody detects ERH protein at cytosol on human breast cancer by immunohistochemical analysis. Sample: Paraffin-embedded breast cancer. ERH Polyclonal Antibody (Product # PA5-21388) dilution: 1:500. Antigen Retrieval: EDTA based buffer, pH 8.0, 15 min.

View more figures on thermofisher.com

For Research Use Only. Not for use in diagnostic procedures. Not for resale without express authorization. Products are warranted to operate or perform substantially in conformance with published Product specifications in effect at the time of sale, as set forth in the Production documentation, specifications and/or accompanying package inserts ("Documentation"). No claim of suitability for use in applications regulated by FDA is made. The warranty provided herein is valid only when used by properly trained individuals. Unless otherwise stated in the Documentation, the warranty gar from date of shipment when the Product is subjected to normal, proper and intended usage. This warranty does not extend to anyone other than the Buyer. Any model or sample furnished to Buyer is merely illustrative of the general type and quality of goods and does not represent that any Product will conform to such model or sample furnished to Buyer is merely illustrative of the general type and quality of goods and does not represent that any Product will conform to such model or sample furnished. EXPRESS OR INNERNEE, EXPRESS O

2