Performance guarenteed'

# **CHD4 Polyclonal Antibody**

### **Product Details**

Size	100 μL
Species Reactivity	Human, Mouse
Host/Isotype	Rabbit / IgG
Class	Polyclonal
Туре	Antibody
Conjugate	Unconjugated
Immunogen	Recombinant fragment corresponding to a region within amino acids 462 and 1912 of Human CHD4
Form	Liquid
Concentration	1 mg/mL
Purification	Antigen affinity chromatography
Storage buffer	PBS, pH 7, with 1% BSA, 20% glycerol
Contains	0.01% thimerosal
Storage conditions	Store at 4°C short term. For long term storage, store at -20°C, avoiding freeze/thaw cycles.
RRID	AB_2549654

Applications	Tested Dilution	Publications
Western Blot (WB)	1:500-1:3,000	-
Immunohistochemistry (Paraffin) (IHC (P))	1:100-1:1,000	-
Immunocytochemistry (ICC/IF)	1:100-1:1,000	-
Immunoprecipitation (IP)	1:100-1:500	-

## **Product Specific Information**

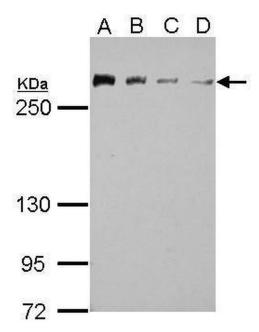
Recommended positive controls: 293T, A431, HeLa, HepG2.

Predicted reactivity: Mouse (100%), Xenopus laevis (82%), Bovine (100%).

Store product as a concentrated solution. Centrifuge briefly prior to opening the vial.

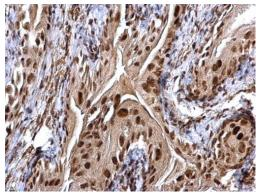
1

# Product Images For CHD4 Polyclonal Antibody



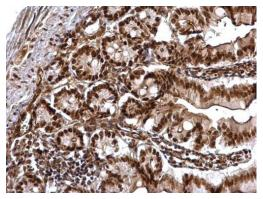
#### CHD4 Antibody (PA5-32181) in WB

Western Blot using CHD4 Polyclonal Antibody (Product # PA5-32181). Sample (30 µg of whole cell lysate). Lane A: 293T. Lane B: A431. Lane C: HeLa. Lane D: HepG2. 5% SDS PAGE. CHD4 Polyclonal Antibody (Product # PA5-32181) diluted at 1:1,000. The HRP-conjugated anti-rabbit IgG antibody was used to detect the primary antibody.



#### CHD4 Antibody (PA5-32181) in IHC (P)

CHD4 Polyclonal Antibody detects CHD4 protein at cytosol and nucleus on mouse urinary bladder by immunohistochemical analysis. Sample: Paraffinembedded mouse urinary bladder. CHD4 Polyclonal Antibody (Product # PA5-32181) dilution: 1:500. Antigen Retrieval: EDTA based buffer, pH 8.0, 15 min.



#### CHD4 Antibody (PA5-32181) in IHC (P)

CHD4 Polyclonal Antibody detects CHD4 protein at cytosol and nucleus on mouse duodenum by immunohistochemical analysis. Sample: Paraffinembedded mouse duodenum. CHD4 Polyclonal Antibody (Product # PA5-32181) dilution: 1:500. Antigen Retrieval: EDTA based buffer, pH 8.0, 15 min.

#### View more figures on thermofisher.com

For Research Use Only. Not for use in diagnostic procedures. Not for resale without express authorization. Products are warranted to operate or perform substantially in conformance with published Product specifications in offect at the time of said as set forth in the Production documentation, specifications and/or sample functional companying published by trained individuals. Unless otherwise stated in the Documentation, this warranty is reprived to the single state of a simple functional proceeding state of a simple functional process and the substantial of a substantial of a sample functional provided herein is valid only when used by provide to the individuals. Unless otherwise stated in the Documentation, this warranty is reprived to even the than the Buyer. Any model or sample functional process and individuals. Unless otherwise stated in the Documentation of sample functional process and index of a sample functional process and the Product is subjected to normal, proper and individuals. Unless otherwise stated in the Documentation of sample functional process and the product size of the peneral type and quality of goods and does not represent that any Product will conform to such model or sample innovable. No OTHER WARRANTES, EXPRESS OR INNERLED, REFERSION BUTHED, ARE GRANTED INCLUDING WITHOUT LIMITATION, IMPLIED WARRANTES OF MERCHANTABILITY, FITNESS FOR ANY PARTICULAR PURPOSE, OR NON INFRINGEMENT. BUYER'S EXCLUSIVE REMEMPT FOR NON-CONFORMING PRODUCTS DURING THE WARRANT PERIOD IS LIMITED TO REPAIR. REPLACE OR REFUND FOR THE NON-CONFORMING PRODUCTS SOLE OPTION TO THERE NO POSE CHARANTES OF ANY PARTICUARD TO FORCE MAJEURE, (II) MISUSE, FAULT OR NEGLIGENCE OF OR BY BUYER', (III) USE OF THE PRODUCTS IN A MANNER FOR WHICH THEY WERE NOT DESIGNED, OR (IV) IMPROPER STORAGE AND HANDLING OF THE PRODUCTS. Unless otherwise expressly stated on the Product or in the documentation accompanying the Product is intended for research only and is not to be used for any other purpose, including without limitation, unauthoriz

2