Performance guarenteed'

# SIK1 Polyclonal Antibody

# **Product Details**

Size	100 µL
Species Reactivity	Human
Host/Isotype	Rabbit / IgG
Class	Polyclonal
Туре	Antibody
Conjugate	Unconjugated
Immunogen	Synthetic peptide directed towards the N-terminal of human SNF1LK
Form	Liquid
Concentration	1 mg/mL
Purification	Protein A
Storage buffer	PBS with 2% sucrose
Contains	0.09% sodium azide
Storage conditions	-20° C, Avoid Freeze/Thaw Cycles
RRID	AB_2608434

Applications	Tested Dilution	Publications
Western Blot (WB)	1 - 1:25 μg/mL	-
Immunohistochemistry (IHC)	5 μg/mL	-

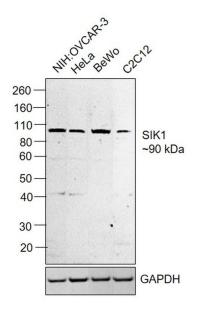
# **Product Specific Information**

Peptide sequence: MVIMSEFSAD PAGQGQGQQK PLRVGFYDIE RTLGKGNFAV VKLARHRVTK

Sequence homology: Cow: 100%; Dog: 93%; Guinea Pig: 85%; Horse: 100%; Human: 100%; Mouse: 93%; Pig: 100%; Rabbit: 90%; Rat: 100%

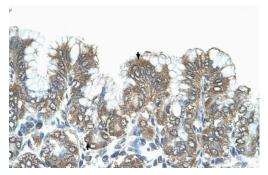
1

# **Product Images For SIK1 Polyclonal Antibody**



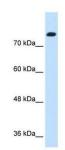
# SIK1 Antibody (PA5-42799) in WB

Western blot was performed using Anti-SIK1 Polyclonal Antibody (Product # PA5-42799) and a 90 kDa band corresponding to Serine/threonine-protein kinase SIK1 was observed across cell lines tested. Whole-cell extracts (30 µg lysate) of NIH:OVCAR-3 (Lane 1), HeLa (Lane 2), BeWo (Lane 3) and C2C12 (Lane 4) were electrophoresed using NuPAGE<sup>TM</sup> 4-12% Bis-Tris Protein Gel (Product # NP0321BOX). Resolved proteins were then transferred onto a nitrocellulose membrane (Product # LC2002) by iBlot® 2 Dry Blotting System (Product # IB21001). The blot was probed with the primary antibody (1 µg/mL) and detected by chemiluminescence with Goat anti-Rabbit IgG (Heavy Chain) Superclonal<sup>TM</sup> Recombinant Secondary Antibody, HRP (Product # A27036,1:20,000) using the iBright<sup>TM</sup> FL1500 Imaging System (Product # A44115). Chemiluminescent detection was performed using SuperSignal<sup>TM</sup> West Pico PLUS Chemiluminescent Substrate (Product # 34580).



### SIK1 Antibody (PA5-42799) in IHC

Immunohistochemistry analysis of human stomach tissue using an anti-SNF1LK polyclonal antibody (Product # PA5-42799).



### SIK1 Antibody (PA5-42799) in WB

Western blot analysis of human Jurkat cell lysate using an anti-SNF1LK polyclonal antibody (Product # PA5-42799).

For Research Use Only. Not for use in diagnostic procedures. Not for resale without express authorization. Products are warranted to operate or perform substantially in conformance with published Product specifications in effect at the time of sale, as set forth in the Production documentation, specifications and/or sample accompanying package inserts ("Documentation"). No claim of suitability for use in applications regulated by FDA is made. The warranty provided herein is valid only when used by properly trained individuals. Unless otherwise stated in the Documentation, this warranty is more other than the Buyer. Any model or sample furnished to Buyer is merely illustrative of the general type and quality of goods and does not represent that any Product will conform to such model or sample in. NO THER WARRANTES, EXPRESS OR INVELD, ARE GRANTED INCLUDING WITHOUT LIMITATION, IMPLIED WARRANTES OF MERCHANTABILITY, FITNESS FOR ANY PARTICULAR PURPOSE, OR NON INFRINGEMENT. BUYER'S SCILUSVE CEMELOY FOR NON-CONFORMING PRODUCTS DURING THE WARRANT FERIOD IS LIMITED TO REPAIR, REPLACE OR REFUND FOR THE NON-CONFORMING PRODUCTS SOLEN OF THE WARRANT FESS OF OR NON INFRINGEMENT. BUYER'S SCILUSVE CEMELOY FOR NON-CONFORMING PRODUCTS DURING THE WARRANT PRINCID AND THER WARRANT PRODUCTS AS THE RESULT OF (I) ACCIDENT, DISASTER OR EVENT OF FORCE MAJEURE, I) MISSUE, FAULT OR NEGLICENCE OF OR BY BUYER', (III) USE OF THE PRODUCTS IN A MANKER FOR WHICH THEY WERE NOT DESIGNED, OR (IV) IMPROPER STORAGE AND HANDLING OF THE PRODUCTS IN STORAGE PRODUCTS. AS THE RESULT OF (I) ACCIDENT, DISASTER OR EVENT OF FORCE MAJEURE, III OF ONCLOENT, DISASTER OR EVENT OF FORCE MAJEURE, III OR OBLIGENCE OF OR BY BUYER', (III) USE OF THE PRODUCTS IN A MANKER FOR WHICH THEY WERE NOT DESIGNED, OR (IV) IMPROPER STORAGE AND HANDLING OF THE PRODUCTS IN A MANKER FOR WHICH THEY WERE NOT DESIGNED, OR (IV) IMPROPER STORAGE AND IN ON THE MEDICAN TO REPRINCE THE PRODUCT IS INTED TO COMPANYING THE OPOLICLE OR ON UNDERGING TO THE PRODUCTS IN A MANKER FOR WHICH THEY WER

2