Performance guarenteed'



## **Product Details**

Size	100 µL
Species Reactivity	Human
Host/Isotype	Rabbit / IgG
Class	Polyclonal
Туре	Antibody
Conjugate	Unconjugated
Immunogen	Recombinant protein corresponding to Human Glypican 6
Form	Liquid
Concentration	0.05 mg/mL
Storage conditions	Store at 4°C short term. For long term storage, store at -20°C, avoiding freeze/thaw cycles.
RRID	AB_2642062

Applications	Tested Dilution	Publications
Immunohistochemistry (Paraffin) (IHC (P))	1:50-1:200	-
Immunocytochemistry (ICC/IF)	0.25-2 μg/mL	-

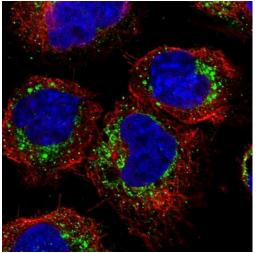
### **Product Specific Information**

Immunogen sequence: KGFSLADIPY QEIAGEHLRI CPQEYTCCTT EMEDKLSQQS KLEFENLVEE TSHFVRTTFV SRHKKFDEFF RELLENAEK

Highest antigen sequence identity to the following orthologs: Mouse - 100%, Rat - 100%.

1

# Product Images For Glypican 6 Polyclonal Antibody

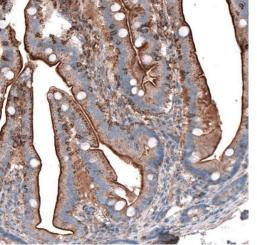


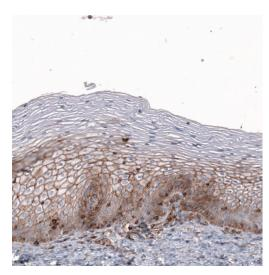
#### Glypican 6 Antibody (PA5-53622) in ICC/IF

Immunofluorescent staining of Glypican 6 in human cell line A-431 shows positivity in the Golgi apparatus & vesicles. Samples were probed using a Glypican 6 Polyclonal Antibody (Product # PA5-53622).

#### Glypican 6 Antibody (PA5-53622) in IHC

Immunohistochemical staining of Glypican 6 in human duodenum using a Glypican 6 Polyclonal Antibody (Product # PA5-53622) shows strong immunoreactivity in apical membranes of glandular cells as well as granular cytoplasmic positivity.





#### Glypican 6 Antibody (PA5-53622) in IHC

Immunohistochemical staining of Glypican 6 in human uterine cervix using a Glypican 6 Polyclonal Antibody (Product # PA5-53622) shows moderate membranous positivity in squamous epithelial cells.

#### View more figures on thermofisher.com

For Research Use Only. Not for use in diagnostic procedures. Not for resale without express authorization. Products are warranted to operate or perform substantially in conformance with published Product specifications in effect at the time of sale, as set forth in the Production documentation, specifications and/or accompanying package inserts ("Documentation"). No claim of suitability for use in applications regulated by FDA is made. The warranty provided herein is valid only when used by properly trained individuals. Unless otherwise stated in the Documentation, this warranty is limited to one year from date of shipment when the Product is subjected to normal, proper and intended usage. This warranty does not extend to anyone other than the Buyer. Any model or sample furnished to Buyer is merely illustrative of the general type and quality of goods and does not represent that model or sample furnished to Buyer is merely illustrative of the general type and quality of goods and does not prevense that any Product ville information work of warranty extended to RARNATTISE, EXPRESS OR INPLED, ARENATISES EXPRESS OR INPLED, ARENATISES EXPRESS OR INPLED, ARENATISES OF MERCHANTABILITY. THRESS FOR ANY PARTICULAR PURPRESS OR INPLED, ARENATISES EXPRESS OR INPLED, ARENATISES EXPRESS OR INPLED, ARENATISES EXPRESS OR INPLED, ARENATISES EXPRESS OR INPLED, ARENATISES EXPLOSE ON ON-CONFORMING PRODUCTS DURING THE WARRANTY PERIOD IS LIMITED TO REPAIR, REPLACEMENT OF OR REFUND FOR THE NON-CONFORMING PRODUCT(S) AT SELLER'S SOLE OPTION. THERE IS NO OBLIGATION TO REPAIR, REPLACE OR REFUND FOR NEODUCTS AS THE RESULT OF (0) ACCIDENT, DISASTER OR EVENT OF FORCE MAJEUNE, (III) USE OF OR BY BUYER, (III) USE OF THE PRODUCTS IN A MANNER FOR WHICH THEY WERE NOT DESIGNED, OR (IV) IMPROPER STORAGE AND HANDLING OF THE PRODUCTS. As THE RESULT OF (0) ACCIDENC The documentation accompanying the Product, the Product is intended for research only and is not to be used for any other purpose, including without limitation, unauthorized commercial use

2