

S100A14 Polyclonal Antibody

Product Details	
Size	100 μL
Species Reactivity	Human
Host/Isotype	Rabbit / IgG
Class	Polyclonal
Туре	Antibody
Conjugate	Unconjugated
Immunogen	Recombinant protein corresponding to Human S100A14
Form	Liquid
Concentration	0.10 mg/mL
Purification	Antigen affinity chromatography
Storage buffer	PBS, pH 7.2, with 40% glycerol
Contains	0.02% sodium azide
Storage conditions	Store at 4°C short term. For long term storage, store at -20°C, avoiding freeze/thaw cycles.
RRID	AB_2646894

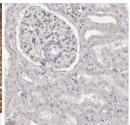
Applications	Tested Dilution	Publications
Immunohistochemistry (IHC)	1:1,000-1:2,500	-
Immunocytochemistry (ICC/IF)	0.25-2 μg/mL	-

Product Specific Information

Immunogen sequence: GQCRSANAED AQEFSDVERA IETLIKNFHQ YSVEGGKETL TPSELRDLVT QQLPHLMPSN CGLEEKIANL GSCNDSKLEF RSFWELIGEA

Highest antigen sequence identity to the following orthologs: Mouse - 93%, Rat - 37%.

Product Images For S100A14 Polyclonal Antibody



S100A14 in Esophagus

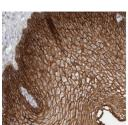
RNA ITPMI

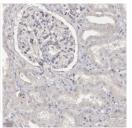
S100A14 in Kidney

 0000	0000		RNA [TPM]		
400	800	1200	1600	2000	U

S100A14 Antibody (PA5-55666) in IHC

Immunohistochemical staining of \$100A14 in human esophagus and kidney tissues using S100A14 Polyclonal Antibody (Product # PA5-55666). Corresponding S100A14 RNA-seq data are presented for the same tissues.





S100A14 in Esophagus

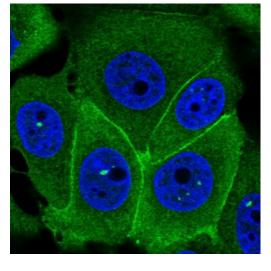
RNA [TPM] 1200 1600 2000

S100A14 in Kidney



S100A14 Antibody (PA5-55666)

Relative expression in different tissues in IHC: Detection of differential expression levels of S100A14 demonstrates antibody specificity. Immunohistochemical analysis of S100A14 using anti-S100A14 Polyclonal Antibody (Product # PA5-55666), shows significant staining of S100A14 in human esophagus and shows minimal or weak staining in human kidney tissues. The relative expression levels of S100A14 within each tissue is shown using RNA-Seq. {RE}



S100A14 Antibody (PA5-55666) in ICC/IF

Immunofluorescent staining of S100A14 in human cell line MCF7 using a S100A14 Polyclonal Antibody (Product # PA5-55666) shows localization to nuclear bodies, cytosol and cell junctions.

View more figures on thermofisher.com

For Research Use Only, Not for use in diagnostic procedures. Not for resale without express authorization. Products are warranted to operate or perform substantially in conformance with published Product specifications in effect at the time of sale, as set forth in the Production documentation, specifications and/or accompanying package inserts ("Documentation"). No claim of suitability for use in applications regulated by FDA is made. The warranty provided herein is valid only when used by properly trained individuals. Unless otherwise stated in the Documentation, this warranty is limited to one year from date of shipment when the Product is subjected to normal, proper and intended usage. This warranty does not extend to anyone other than the Buyer. Any model or sample furnished to Buyer is merely illustrative of the general type and quality of goods and does not represent that any Product will conform to such model or sample. NO OTHER WARRANTES SOR IMPLED, ARE GRANTED INCLUDING WITHOUT LIMITATION, IMPLED WARRANTIES OF MERCHANTABILITY, FITNESS FOR ANY PARTICULAR PURPOSE, OR NON INFRINGEMENT.

BUYER'S EXCLUSIVE REMEDY FOR NON-CONFORMING PRODUCTS DURING THE WARRANTY PERIOD IS LIMITED TO REPAIR, REPLACEMENT OF OR REFUND FOR THE NON-CONFORMING PRODUCT(S) AT SELLER'S SOLE OFTION. THERE IS NO BOLIGATION TO REPAIR, REPLACE OR REFUND FOR THE NON-CONFORMING PRODUCT(S) AT SELLER'S SOLE OFTION. THERE IS NO BOLIGATION TO REPAIR, REPLACE OR REFUND FOR THE NON-CONFORMING PRODUCT(S) AT SELLER'S SOLE OFTION. THERE IS NO BOLIGATION TO REPAIR, REPLACE OR REFUND FOR THE RODUCT(S) AT SELLER'S SOLE OFTION. THERE IS NO BOLIGATION TO REPAIR, REPLACE OR REFUND FOR THE RODUCT(S) AT SELLER'S SOLE OFTION. THERE IS NO BOLIGATION TO REPAIR, REPLACED FOR THE RODUCT(S) AT SELLER'S SOLE OFTION. THERE IS NO BOLIGATION TO REPAIR, REPLACED FOR THE RODUCT(S) AT SELLER'S SOLE OFTION. THERE IS NO BOLIGATION TO REPAIR, REPLACED FOR THE RODUCT(S) AT SELLER'S SOLE OFTION. THERE IS NO BOLIGATION TO REPAIR REPLACED FOR THE RODUCT(S) AT SELLER'S SOLE OF HANDLING OF THE PRODUCTS. Unless otherwise expressly stated on the Product or in the documentation accompanying the Product, the Product is intended for research only and is not to be used for any other purpose, including without limitation, unauthorized comme diagnostic uses, ex vivo or in vivo therapeutic uses, or any type of consumption by or application to human or animals