

Nesprin 2 Polyclonal Antibody

Product Details			
Size	100 μL		
Species Reactivity	Human		
Host/Isotype	Rabbit / IgG		
Class	Polyclonal		
Туре	Antibody		
Conjugate	Unconjugated		
Immunogen	Recombinant protein corresponding to Human Nesprin 2		
Form	Liquid		
Concentration	0.1 mg/mL		
Purification	Antigen affinity chromatography		
Storage buffer	PBS, pH 7.2, with 40% glycerol		
Contains	0.02% sodium azide		
Storage conditions	Store at 4°C short term. For long term storage, store at -20°C, avoiding freeze/thaw cycles.		
RRID	AB_2644619		

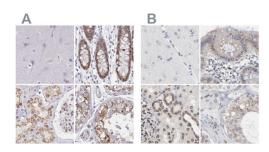
Applications	Tested Dilution	Publications
Immunohistochemistry (IHC)	1:500-1:1,000	-
Immunocytochemistry (ICC/IF)	0.25-2 μg/mL	-

Product Specific Information

Immunogen sequence: GTTPPIEADT LDSSDAQGGL EPRVEKTRPE PTEVLHACKT QVAELELWLQ QANVAVEPET LNADMQQVLE QQLVGCQAML TEIEHKVAFL LETCKDQGLG DNGATQHEAE ALSLKLKTVK CNLEKVQMML QEKHSEDQ

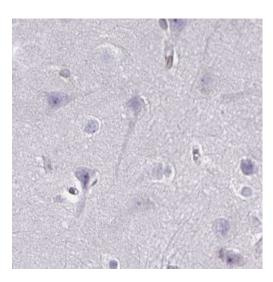
Highest antigen sequence identity to the following orthologs: Mouse - 75%, Rat - 27%.

Product Images For Nesprin 2 Polyclonal Antibody



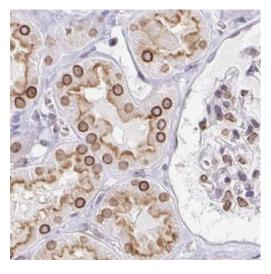
Nesprin 2 Antibody (PA5-62155) in IHC

Immunohistochemical staining of Nesprin 2 in human cerebral cortex, colon, kidney and testis using Nesprin 2 Polyclonal Antibody (Product # PA5-62155) (A) shows similar protein distribution across tissues to an independent Nesprin 2 Polyclonal Antibody (B).



Nesprin 2 Antibody (PA5-62155) in IHC

Immunohistochemical staining of Nesprin 2 in human cerebral cortex using Nesprin 2 Polyclonal Antibody (Product # PA5-62155).



Nesprin 2 Antibody (PA5-62155) in IHC

Immunohistochemical staining of Nesprin 2 in human kidney using Nesprin 2 Polyclonal Antibody (Product # PA5-62155).

View more figures on thermofisher.com

For Research Use Only. Not for use in diagnostic procedures. Not for resale without express authorization. Products are warranted to operate or perform substantially in conformance with published Product specifications in effect at the time of sale, as set forth in the Production documentation, specifications and/or accompanying package inserts ("Documentation,"). No claim of suitability for use in applications regulated by FDA is made. The warranty provided herein is valid only when used by properly trained individuals. Unless otherwise stated in the Documentation, this warranty is imited to one year from date of subjected to normal, proper and intended usage. This warranty does not extend to anyone other than the Buyer. Any model or sample furnished to Buyer is merely illustrative of the general type and quality of goods and does not represent that any Product will conform to such model or sample. NO OTHER WARRANTIES, EXPRESS OR IMPLED, ARE GRANTED INCLUDING WITHOUT LIMITATION, IMPLIED WARRANTIES OF MERCHANTIABILITY, ETINESS FOR ANY PARTICULAR PURPOSE, OR NON INFRINGEMENT.
BUYER'S EXCLUSIVE REMEDY FOR NON-CONFORMING PRODUCTS DURING THE WARRANTY PERIOD IS LIMITED TO REPAIR, REPLACE OR REFUND FOR RODUCTS, AT SELLER'S SOLE OPTION. THERE IS NO OBLIGATION TO REPAIR, REPLACE OR REFUND FOR PRODUCTS AS THE RESULT OF (I) ACCIDENT, DISASTER OR EVENT OF FORCE MAD ALEJURE, (II) WISSUES, FAULT OR NEGLIGENCE OF OR BY BUYER, (III) USE OF THE PRODUCTS IN A MANNER FOR WHICH THEY WERE NOT DESIGNED, OR (IV) IMPROPER STORAGE AND HANDLING OF THE PRODUCTS. Unless otherwise expressly stated on the Product or in the documentation accompanying the Product, the Product is intended for research only and is not to be used for any other purpose, including without limitation, unauthorized commercial uses, in vitro diagnostic uses, or vivy or in vivo therapeutic uses, or vivy or in vivo therape