



PHF17 Polyclonal Antibody

Product Details		
Size	100 μL	
Species Reactivity	Human	
Host/Isotype	Rabbit / IgG	
Class	Polyclonal	
Туре	Antibody	
Conjugate	Unconjugated	
Immunogen	A synthetic peptide corresponding to the C-terminus of the Human Jade1/PHF17	
Form	Liquid	
Concentration	1 mg/mL	
Purification	Protein A, Antigen affinity chromatography	
Storage buffer	PBS	
Contains	no preservative	
Storage conditions	Store at 4°C short term. For long term storage, store at -20°C, avoiding freeze/thaw cycles.	
RRID	AB_2788030	

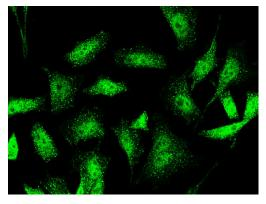
Applications	Tested Dilution	Publications
Immunohistochemistry (Paraffin) (IHC (P))	1:250-1:1,000	-
Immunocytochemistry (ICC/IF)	1:300-1:10,000	-

Product Specific Information

This product is preservative free. It is recommended to add sodium azide to avoid contamination (final concentration 0.05% -0.1%).

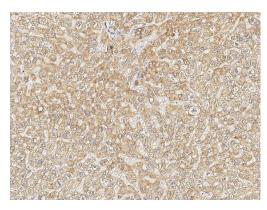
This antibody has specificity for Human Jade1/PHF17.

Product Images For PHF17 Polyclonal Antibody



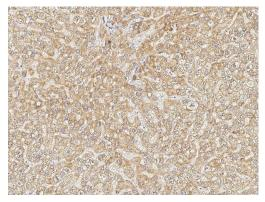
PHF17 Antibody (PA5-80748) in ICC/IF

Immunofluorescence staining of PHF17 in HeLa cells. Cells were fixed with 4% PFA, blocked with 10% serum, and incubated with PHF17 Polyclonal Antibody (Product # PA5-80748, 1:1,000) at 4°C overnight. Then cells were stained with the Alexa Fluor®488-conjugated Goat Anti-rabbit IgG secondary antibody (green). Positive staining was localized to cytoplasm and nucleus.



PHF17 Antibody (PA5-80748) in IHC (P)

Immunohistochemical staining of human PHF17 in human hepatoma with PHF17 Polyclonal Antibody (Product # PA5-80748, 1:500, formalin-fixed paraffin embedded sections).



PHF17 Antibody (PA5-80748) in IHC (P)

Immunohistochemical staining of human PHF17 in human liver with PHF17 Polyclonal Antibody (Product # PA5-80748, 1:500, formalin-fixed paraffin embedded sections).

For Research Use Only. Not for use in diagnostic procedures. Not for resale without express authorization. Products are warranted to operate or perform substantially in conformance with published Product specifications in effect at the time of sale, as set forth in the Production of specifications and/or accompanying package inserts ("Documentation"), No claim of suitability for use in applications regulated by FDA is made. The warranty provided herein is valid only when used by properly trained individuals. Unless otherwise stated in the Documentation, this warranty is limited to one year from date of shipment when the Product is subjected to normal, proper and intended usage. This warranty does not extend to anynow other than the Buyer. Any mode of sample currished to Buyer is merely illustrative of the general type and quality of goods and does not represent that any Product will conform to such model or sample. NO OTHER WARRANTIES, EXPRESS OR IMPLED, ARE GRANTED INCLUDING WITHOUT LIMITATION, IMPLIED WARRANTIES OF MERCHANTABILITY, FITNESS FOR ANY PARTICULAR PURPOSE, OR NON INFRINGEMENT.

BUYER'S EXCLUSIVE REMEDY FOR NON-CONFORMING PRODUCTS DURING THE WARRANTY PERIOD IS LIMITED TO REPAIR, REPLACE DAY REFUND FOR REFUND FOR REPOBLOCTS IN A MANNER FOR WHICH THEY WERE FOR DO ESCIENCE, OR (IV) IMPROPER STORAGE AND HANDLING OF THE PRODUCTS. A MANNER FOR WHICH THEY WERE FOR TO DESCIENCE, OR (IV) IMPROPER STORAGE AND HANDLING OF THE PRODUCTS. Unless otherwise expressly stated on the Product or in the documentation accompanying the Product, the Product is intended for research only and is not to be used for any other purpose, including without limitation, unauthorized commercial uses, in vitro