

WAC Polyclonal Antibody

Product Details

Size	100 µL	
Host/Isotype	Rabbit / IgG	
Class	Polyclonal	
Туре	Antibody	
Conjugate	Unconjugated	
Immunogen	Recombinant protein encompassing a sequence within the C-terminus region of human WAC.	
Form	Liquid	
Concentration	0.35 mg/mL	
Storage conditions	Store at 4°C short term. For long term storage, store at -20°C, avoiding freeze/thaw cycles.	
RRID	AB_2792822	

Applications	Tested Dilution	Publications
Western Blot (WB)	1:500-1:3,000	-
Immunohistochemistry (Paraffin) (IHC (P))	1:100-1:1,000	-

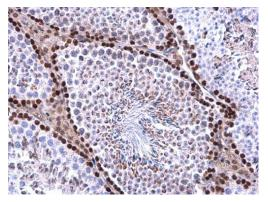
Product Specific Information

Keep as concentrated solution.

Predicted reactivity: Mouse (94%), Rat (91%).

Store product as a concentrated solution. Centrifuge briefly prior to opening the vial.

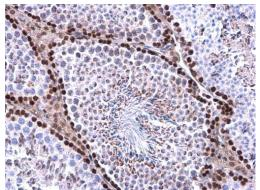
Product Images For WAC Polyclonal Antibody



WAC Antibody (PA5-85683) in IHC (P)

WAC Polyclonal Antibody detects WAC protein at nucleus in mouse testis by immunohistochemical analysis. Sample: Paraffin-embedded mouse testis. WAC Polyclonal Antibody (Product # PA5-85683) diluted at 1:1,000. Antigen Retrieval: Citrate buffer, pH 6.0, 15 min.

1

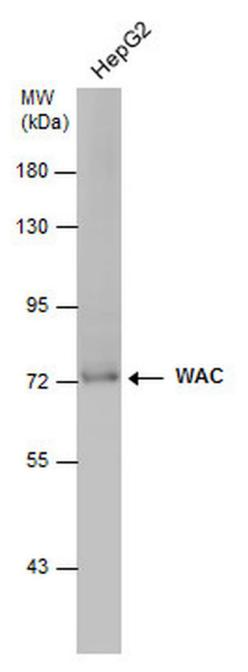


WAC Antibody (PA5-85683) in IHC (P)

Immunohistochemistry analysis of WAC in paraffin-embedded mouse testis using WAC polyclonal antibody (Product # PA5-85683) at a dilution of 1:1000.

WAC Antibody (PA5-85683) in WB

Western blot analysis of WAC in whole cell extracts using WAC polyclonal antibody (Product # PA5-85683) using 30 μ g of sample at a dilution of 1:500. Prior to incubation with primary antibody, the sample was separated on 7.5% SDS-PAGE.



View more figures on thermofisher.com

For Research Use Only. Not for use in diagnostic procedures. Not for resale without express authorization. Products are warranted to operate or perform substantially in conformance with published Product specifications in effect at the time of sale, as set forth in the Production documentation, specifications and/or accompanying package inserts ("Documentation"). No claim of suitability for use in applications regulated by FDA is made. The warranty provided herein is valid only when used by properly trained individuals. Unless otherwise stated in the Documentation, this warranty is limited to one year from date of shipment when the Product is subjected to normal, proper and intended usage. This warranty does not extend to anyone other than the Buyer. Any model or sample furnished to Buyer is merely illustrate of the general type and quality of goods and does not represent that any Product will conform to such model or sample. No OTHER WARRANTIES, EXPRESS OR IMPLED, ARER CRANTED INCLUDING WITHOUT LIMITATION, IMPLED WARRANTIES OF MERCHANTABILITY. THRESS FOR ANY PARTICULAR PURPROSE, OR NON INFRINGEMENT. BUYER'S EXCLUSIVE REMEDY FOR NON-CONFORMING PRODUCTS OUTING THE WARRANTY PERIOD IS UNITED TO REPAIR, REPLACEMENT OF OR REFUND FOR THE NON-CONFORMING PRODUCTS) AS THERE SON OBLIGATION TO FORCE MAJEURE, (II) MISUSE, FAULT OR NEGLIGENCE OF OR BY BUYER, (III) USE OF THE NON-CONFORMING PRODUCTS). A MANNER FOR EVENT OF FOR CEMALURE, (III) MISUSE, FAULT OR NEGLIGENCE OF OR BY BUYER, (III) USE OF THE PRODUCTS. UNA MANNER FOR WHICH THEY WERE NOT DESIGNED, OR (IV) IMPROPER STORAGE AND HANDLING OF THE PRODUCTS. Unass otherwise expressis stated on the Product or in the documentation accompanying the Product, the Product is intended for research only and is not to be used for any other purpose, including without limitation, unauthorized commercial uses, in vitro diagnostic uses, ex vivo or in vivo threapeutic uses, or any type of consumption by or application to human or animals.