





# **AATF Polyclonal Antibody**

Catalog Number PA5-20006 Product data sheet

Details	
Size	100 µg
Host/Isotope	Rabbit / IgG
Class	Polyclonal
Туре	Antibody
Immunogen	a 12 amino acid peptide from near the carboxy terminus of human AATF.
Conjugate	Unconjugated
Form	Liquid
Concentration	1 mg/mL
Purification	Antigen affinity chromatography
Storage buffer	PBS
Contains	0.02% sodium azide
Storage Conditions	Maintain refrigerated at 2-8°C for up to 3 months. For long term storage store at -20°C

Species Reactivity	
Species reactivity	Human, Mouse
Tested Applications	Dilution *
Immunohistochemistry (IHC)	10 μg/mL
Western Blot (WB)	0.5-2 μg/mL

<sup>\*</sup> Suggested working dilutions are given as a guide only. It is recommended that the user titrate the product for use in their own experiment using appropriate negative and positive controls.

### Product specific information

A suggested positive control is human small intestine tissue lysate. PA5-20006 can be used with blocking peptide PEP-0309.

# Background/Target Information

The protein encoded by this gene was identified on the basis of its interaction with MAP3K12/DLK, a protein kinase known to be involved in the induction of cell apoptosis. This gene product contains a leucine zipper, which is a characteristic motif of transcription factors, and was shown to exhibit strong transactivation activity when fused to Gal4 DNA binding domain. Overexpression of this gene interfered with MAP3K12 induced apoptosis.

For Research Use Only. Not for use in diagnostic procedures. Not for resale without express authorization.

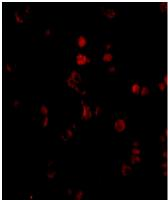
For Research Use Only. Not for use in diagnostic procedures. Not for resale without express authorization.

Products are warranted to operate or perform substantially in conformance with published Product specifications in effect at the time of sale, as set forth in the Production documentation, specifications and/or accompanying package inserts ("Documentation"). No claim of suitability for use in applications regulated by FDA is made. The warranty provided herein is valid only when used by properly trained individuals. Unless otherwise stated in the Documentation, this warranty is limited to one year from date of shipment when the Product is subjected to normal, proper and intended usage. This warranty does not extend to anyone other than the Buyer. Any model or sample furnished to Buyer is merely illustrative of the general type and quality of goods and does not represent that any Product will conform to such model or sample.

NO OTHER WARRANTIES, EXPRESS OR IMPLED, ARE GRANTED INCLUDING WITHOUT LIMITATION, IMPLIED WARRANTIES OF MERCHANTABILITY, FITNESS FOR ANY PARTICULAR PURPOSE, OR NON INFRINGEMENT. BUYER'S EXCLUSIVE REMEDY FOR NON-CONFORMING PRODUCTS DURING THE WARRANTY PERIOD IS LIMITED TO REPAIR, REPLACE OR REFUND FOR REPLIND FOR THE NON-CONFORMING PRODUCT(S) AT SELLER'S SOLE OPTION. THERE IS NO OBLIGATION TO REPAIR, REPLACE OR REFUND FOR PRODUCTS AS THE RESULT OF (I) ACCIDENT, DISASTER OR EVENT OF FORCE MAJEURE, (II) MISUSE, FAULT OR NEGLIGIBLENCE OF OR BY BUYER, (III) USE of THE PRODUCTS IN A MANNER FOR WHICH THEY WERE NOT DESIDE, OR (IV) IMPROPER STORAGE AND HANDLING OF THE PRODUCTS. Unless otherwise expressly stated on the Product or in the documentation accompanying the Product, the Product is intended for research only and is not to be used for any other purpose, including without limitation, unauthorized commercial uses, in vitro diagnostic uses, or any type of consumption by or application to human or animals.

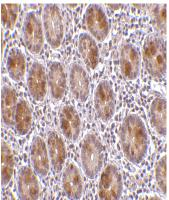


# Product Images For AATF Polyclonal Antibody



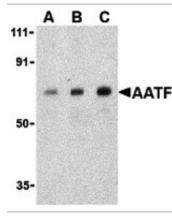
### AATF Antibody (PA5-20006) in ICC/IF

Immunofluorescence of AATF in Human Small Intestine cells with AATF Polyclonal Antibody (Product # PA5-20006) at  $20 \mu g/mL$ .



# AATF Antibody (PA5-20006) in IHC

Immunohistochemistry of AATF in human small intestine tissue with AATF Polyclonal Antibody (Product # PA5-20006) at 10  $\mu$ g/mL.



## AATF Antibody (PA5-20006) in WB

Western Blot analysis of AATF in human small intestine cell lysate with AATF Polyclonal Antibody (Product # PA5-20006) at (A) 0.5, (B) 1 and (C) 2  $\mu$ g/mL.

For Research Use Only. Not for use in diagnostic procedures. Not for resale without express authorization.

Products are warranted to operate or perform substantially in conformance with published Product specifications in effect at the time of sale, as set forth in the Production documentation, specifications and/or accompanying package inserts ("Documentation"). No claim of suitability for use in applications regulated by FDA is made. The varranty provided herein is valid only when used by properly trained individuals. Unless otherwise stated in the Documentation, this warranty is limited to one year from date of shipment when the Product is subjected to normal, proper and intended usage. This warranty does not extend to anyone other than the Buyer. Any model or sample unstant of the product is subjected to normal, proper and intended usage. This warranty does not extend to anyone other than the Buyer. Any model or sample unstant of the product is subjected to normal, proper and intended usage. This warranty does not extend to anyone other than the Buyer. Any model or sample.

NO OTHER WARRANTES, EXPRESS OR MINELD, ARE GRANTED INCLUDING WITHOUT LIMITATION, IMPLIED WARRANTIES OF MERCHANTABILITY, FITNESS FOR ANY PARTICULAR PURPOSE, OR NON INFRINGEMENT. BUYER'S EXCLUSINE REMEDY FOR NON-CONFORMING PRODUCTS DURING THE WARRANTY PERIOD IS LIMITED TO REPRIA, REPLACEMENT OF OR REFUND FOR PROPURING PRODUCTS, AS THE RESULT OF (I) ACCIDENT OF FORCE MALEURE, (II) MINISURY, PERIOD IS A THE RESULT OF (I) ACCIDENT AS THE RESULT OF (II) ACCIDENT AS THE RESULT OF (II) ACCIDENT AS THE RESULT OF (III) ACCIDEN

