Thermo Fisher SCIENTIFIC

Website: thermofisher.com Customer Service (US): 1 800 955 6288 ext. 1 Technical Support (US): 1 800 955 6288 ext. 441 thermofisher.com/contactus

Performance guaranteed

Product data sheet

DYRK2 Polyclonal Antibody

Catalog Number PA5-21125

Details		Species Reactivity	
Size	100 µg	Species reactivity	Human
Host/Isotope	Rabbit / IgG	Tested Applications	Dilution *
Class	Polyclonal	Western Blot (WB)	1-2 µg/mL
Туре	Antibody	Immunocytochemistry (ICC/IF)	10 µg/mL
Immunogen	An 18 amino acid peptide near the carboxy terminus of human DYRK2.	* Suggested working dilutions are given as a guide only. It is recommended that the user titrate the product for use in their own experiment using appropriate negative and positive controls.	
Conjugate	Unconjugated		
Form	Liquid		
Concentration	1 mg/mL		
Purification	Antigen affinity chromatography		
Storage buffer	PBS		
Contains	0.02% sodium azide		
Storage Conditions	Maintain refrigerated at 2-8°C for up to 3 months. For long term storage store at -20°C		

Product specific information

A suggested positive control is 293 cell lysate. PA5-21125 can be used with blocking peptide PEP-1239.

Background/Target Information

DYRK2 (also known as dual-specificity tyrosine-(Y)-phosphorylation regulated kinase 2) belongs to a family of protein kinases whose members are presumed to be involved in cellular growth and/or development and is defined by structural similarity of their kinase domains and their capability to autophosphorylate on tyrosine residues. DYRK2 expressed in E. coli demonstrated tyrosine autophosphorylation and catalyzed phosphorylation of histones H3 and H2B in vitro. DYRK2 also regulates p53 to induce apoptosis in response to DNA damage.

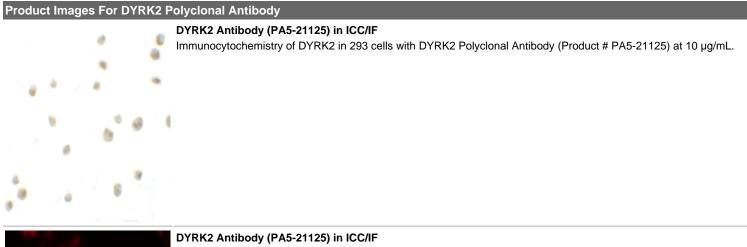
For Research Use Only. Not for use in diagnostic procedures. Not for resale without express authorization.

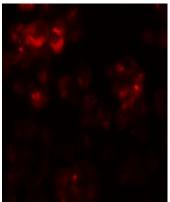
earch Use Only. Not for use in diagnostic procedures. Not for resale without express authorization

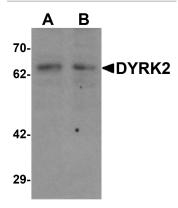
oduction documentation, specifications and/or accompanying package inserts ("Documentation"). No claim of suitability for use in applications regulated by FDA is made ar from date of shipment when the Product is subjected to normal, proper and intended usage. This warranty does not extend to anyone other than the Buyer. Any model wided herein is valid only when used by properly trained individuals. Unless otherwise state Buyer is merely illustrative of the general type and quality of goods and does not represent

TION, MPUED WARRANTES OF MERCHANTABILITY, FITNESS FOR ANY PARTICULAR PURPOSE, OR NON INFRINGENEURT, BUYER'S EXCLUSIVE FEMEDY FOR NON-CONFORMING PRODUCTS DURING THE WARRANTY PRODUCTS) AT SELLER'S SOLE OFTON. THERE IS NO OBLIGATION TO REPAR, REPLACE OR REFUND FOR PRODUCTS AT HE RESULT OF (I) ACCIDENT, IDSASTER OR EVENT OF FORCE MALUER, (II) MINUSE, IICH THEY WERE NOT DESIGNED, OR (IV) MIRROPER STORAGE AND HANDLING OF THE PRODUCTS, JURING THE AND FOR PRODUCTS AD HE RESULT OF (I) ACCIDENT, IDSASTER OR EVENT OF FORCE MALUER, (II) MINUSE, IICH THEY WERE NOT DESIGNED, OR (IV) MIRROPER STORAGE AND HANDLING OF THE PRODUCTS. Unlies otherwise expressly stated on the Product or in the documentation accompanying the Product, the Product is intende commercial uses, in vito dividences uses, exive or in vito where puelic as on any tip of or complication to human or animals. MPLED, A PERIOD IS LIMITED TO REPAIR, REPLACEMENT OF OR REFUND FOR THE NON-CONFORMING PR FAULT OR NEGLIGENCE OF OR BY BUYER, (III) USE OF THE PRODUCTS IN A MANNER FOR WHIC for research only and is not to be used for any other purpose, including without limitation, unauthorized cor









Immunofluorescence of DYRK2 in 293 cells with DYRK2 Polyclonal Antibody (Product # PA5-21125) at 20 µg/mL.

DYRK2 Antibody (PA5-21125) in WB Western Blot analysis of DYRK2 in 293 cell lysate with DYRK2 Polyclonal Antibody (Product # PA5-21125) at (A) 1 and (B) 2 µg/mL.

arch Use Only. Not for use in diagnostic procedures. Not for resale without exp

wided herein is valid only when used by properly trained individuals. Unlex Buyer is merely illustrative of the general type and quality of goods and d

S OF MERCHANTABILITY, FITNESS FOR ANY PARTICULAR PURPOSE, OR NON INFRINGEMENT. BUYER'S EXCLUSIVE REMEDY FOR NON-CONFORMING PRODUCTS DURING THE WARRANTY SOLE OPTION. THERE IS NO OBLIGATION TO REPAIR, REPLACE OR REFUND FOR PRODUCTS AS THE RESULT OF (I) ACCIDENT, DISASTER OR EVENT OF FORCE MALEURE, (II) MISUSE, INSEND, OR (II) MIRPORER STORAGE AND HANDLING OF THE PRODUCTS. Unless otherwise expressly stated on the Product or in the documentation accompanying the Product, the Product is intended inositic uses, ex vivo or in vivo therapeutic uses, or any type of consumption by or application to human or animals. APLED, A SELLER'S Soc. E NOT DESIGNED, (in vitro diagnostic us PERIOD IS LIMITED TO REPAIR, REPLACEMENT OF OR REFLIND FOR THE NON-CONFORMING FAULT OR NEGLIGENCE OF OR BY BUYER, (III) USE OF THE PRODUCTS IN A MANNER FOR W for research only and is not to be used for any other purpose, including without limitation, unauthorized ICH THEY

Thermo Fisher

SCIENTIFIC