



Website: thermofisher.com Customer Service (US): 1 800 955 6288 ext. 1 Technical Support (US): 1 800 955 6288 ext. 441 thermofisher.com/contactus



HIAT1 Polyclonal Antibody

Catalog Number PA5-26974 Product data sheet

Details	
Size	400 μL
Host/Isotope	Rabbit / IgG
Class	Polyclonal
Туре	Antibody
Immunogen	KLH conjugated synthetic peptide between 454-483 amino acids from the C-terminal region of human HIAT1
Conjugate	Unconjugated
Form	Liquid
Concentration	Lot-specific
Storage Conditions	-20° C, Avoid Freeze/Thaw Cycles

Species Reactivity		
Species reactivity	Hamster, Human, Mouse	
Tested Applications	Dilution *	
rested Applications	Dilution	
Immunohistochemistry (Paraffin) (IHC (P))	1:50-1:100	
Western Blot (WB)	1:1,000	

^{*} Suggested working dilutions are given as a guide only. It is recommended that the user titrate the product for use in their own experiment using appropriate negative and positive controls.

Background/Target Information

Mfsd14a is a protein coding gene.

For Research Use Only. Not for use in diagnostic procedures. Not for resale without express authorization.

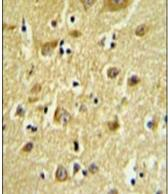
For Research Use Only. Not for use in diagnostic procedures. Not for resale without express authorization

Products are warranted to operate or perform substantially in conformance with published Product specifications in effect at the time of sale, as set forth in the Production documentation, specifications and/or accompanying package insents ("Documentation"). No claim of suitability for use in applications regulated by FDA is made. The varranty provided herein is valid only when used by properly trained individuals. Unless otherwise stated in the Documentation, this warranty is limited to one year from date of shipment when the Product is subjected to normal, proper and intended usage. This warranty does not extend to anyone other than the Buyer. Any model or sample unshall be unshall

NO OTHER WARRANTIES, EXPRESS OR IMPLED, ARE GRANTED INCLUDING WITHOUT LIMITATION, IMPLIED WARRANTIES OF MERCHANTABILITY, FITNESS FOR ANY PARTICULAR PURPOSE, OR NON INFRINGEMENT. BUYER'S EXCLUSIVE REMEDY FOR NON-CONFORMING PRODUCTS DURING THE WARRANTY PERIOD IS LIMITED TO REPAIR, REPLACE OR REFUND FOR REPLIND FOR THE NON-CONFORMING PRODUCT(S) AT SELLER'S SOLE OPTION. THERE IS NO OBLIGATION TO REPAIR, REPLACE OR REFUND FOR PRODUCTS AS THE RESULT OF (I) ACCIDENT, DISASTER OR EVENT OF FORCE MAJEURE, (II) MISUSE, FAULT OR NEGLEGIESCO FOR BY BUYER, (III) USC OF THE PRODUCTS IN A MANNER FOR WHICH THEY WERE NOT DESIDE, OR (IV) IMPROPER STORAGE AND HANDLING OF THE PRODUCTS. Unless otherwise expressly stated on the Product or in the documentation accompanying the Product, the Product is intended for research only and is not to be used for any other purpose, including without limitation, unauthorized commercial uses, in vitro diagnostic uses, or any type of consumption by or application to human or animals.

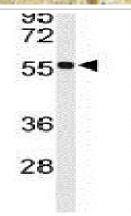


Product Images For HIAT1 Polyclonal Antibody



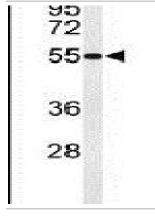
HIAT1 Antibody (PA5-26974) in IHC

Immunohistochemistry analysis in formalin-fixed, paraffin-embedded human brain tissue using a HIAT1 polyclonal antibody (Product # PA5-26974), followed by HRP-conjugated secondary antibody and DAB staining.



HIAT1 Antibody (PA5-26974) in WB

Western blot analysis using a HIAT1 polyclonal antibody (Product # PA5-26974) in mouse kidney tissue lysates (35 µg per lane).



HIAT1 Antibody (PA5-26974) in WB

Western blot analysis using a HIAT1 polyclonal antibody (Product # PA5-26974) in CHO cell lysates (35 µg per lane).

For Research Use Only. Not for use in diagnostic procedures. Not for resale without express authorization

Products are warranted to operate or perform substantially in conformance with published Product specifications in effect at the time of sale, as set forth in the Production documentation, specifications and/or accompanying package inserts ("Documentation"). No claim of suitability for use in applications regulated by FDA is made. The varranty provided herein is valid only when used by properly trained individuals. Unless otherwise stated in the Documentation, this warranty is limited to one year from date of shipment when the Product is subjected to normal, proper and intended usage. This warranty does not extend to anyone other than the Buyer. Any model or sample unsisted to Buyer is merely illustrative of the general type and quality of goods and does not represent that any Product will conform to such model or sample.

NO OTHER WARRANTIES, EXPRESS OR IMPLED, ARE GRANTED INCLUDING WITHOUT LIMITATION, IMPLIED WARRANTIES OF MERCHANTABILITY, FITNESS FOR ANY PARTICULAR PURPOSE, OR NON INFRINGEMENT. BLYER'S EXCLUSIVE REMETY FOR NON-CONFORMING PRODUCTS DURING YEAR PERIOD IS LIMITED TO REPRIA, BEFLACE OR REFUND FOR PRODUCT FIT IN ENO-CONFORMING PRODUCTS, OF ATELIER'S DICE OFTION. THERE IS NO EDUCATION TO REPRIA, BEFLACE OR REFUND FOR PRODUCTS. AS THE RESULT OF (I) ACCIDISED THE NON-CONFORMING PRODUCTS (IN AURANCE FOR WHICH THE WARRANTY) (IN IMPROPER STORAGE AND HANDLING OF THE PRODUCTS. IN IT IS A THE RESULT OF (I) ACCIDISED AND AND A THE WARRANTY OF THE PRODUCTS IN A MANNER FOR WHICH THEY WERE NOT DESIGNED, OR IVITY IN IMPROPER STORAGE AND HANDLING OF THE PRODUCTS. Unless otherwise expressly stated on the Product or in the documentation accompanying the Product, the Product is intended or research only and is not to be used or another or anomalism or animals.

