

Website: thermofisher.com Customer Service (US): 1 800 955 6288 ext. 1 Technical Support (US): 1 800 955 6288 ext. 441 thermofisher.com/contactus

> Performance guaranteed

# MUS81 Polyclonal Antibody

# Catalog Number PA5-21276

Details

Host/Isotope

Immunogen

Conjugate Form

Concentration

Storage Conditions

Size

Class

Туре

Product data sheet **Species Reactivity** Species reactivity Human, Mouse, Rat 100 µL Rabbit / IgG **Tested Applications** Dilution \* Polyclonal Western Blot (WB) 1:500-1:3,000 Immunocytochemistry (ICC/IF) 1:100-1:1,000 Antibody Recombinant protein fragment \* Suggested working dilutions are given as a guide only. It is recommended that the user titrate the product for use in their own contain a sequence corresponding experiment using appropriate negative and positive controls. to a region within amino acids 196 and 370 (Q96NY9) of MUS81 Unconjugated

## Product specific information

Liquid

2 mg/mL

-20° C, Avoid Freeze/Thaw Cycles

PA5-21276 targets MUS81 in IF, ICC and WB applications and shows reactivity with Human, Rat and mouse samples. The PA5-21276 immunogen is recombinant protein fragment contain a sequence corresponding to a region within amino acids 196 and 370 (Q96NY9) of MUS81.

#### Background/Target Information

Interacts with EME1 and EME2 to form a DNA structure-specific endonuclease with substrate preference for branched DNA structures with a 5'-end at the branch nick. Typical substrates include 3'-flap structures, replication forks and nicked Holliday junctions. May be required in mitosis for the processing of stalled or collapsed replication forks.

For Research Use Only. Not for use in diagnostic procedures. Not for resale without express authorization.

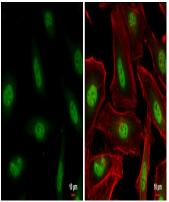
For Research Use Only. Not for use in diagnostic procedures. Not for resale without express authorization.

Products are warranted to operate or perform substantially in conformance with published Product specifications in effect at the time of sale, as set forth in the Production documentation, specifications and/or accompanying package inserts (Documentation<sup>1</sup>). No claim of suitability for use in applications regulated by FDA is made. The warranty provided herein is valid only when used by properly trained individuals. Unless otherwise stated in the Documentation, this warranty is limited to one year from date of shipment when the Product is subjected to normal, proper and intended usage. This warranty does not extend to anyone other than the Buyer. Any model or sample furnished to Buyer is meetly illustrative of the general type and quality of goods and does not epresent that any Product will conform to such model.

NO OTHER WARRANTES, EXPRESS OR IMPLED, ABE GRANTED INCLUDING WITHOUT LIMITATION, IMPLED WARRANTES, OF MERCHANTABILTY, FITNESS FOR ANY PARTICULAR PURPOSE. OR NON INFRINCEMENT, BUYER'S EXCLUSIVE DEMENY FOR NON-CONFORMING PRODUCTS DURING THE WARRANTY PERIOD IS UNITED TO REPAR, REPLACEMENT OF OR REFUND FOR ROMING PRODUCTS) AT SELLER'S SOLE OPTION. THERE IS NO OBLIGATION TO REPAR, REPLACE OR REFUND FOR ROMOLTO FOR INSTANCE OF THE WORKSTON TO FORCE AND FARATION TO REPAR, REPLACE OR REFUND FOR ROMOLTO FOR INSTANCE OF THE MON-CONFORMING PRODUCTS DURING THE WARRANTY FOR NO NECESSION OF A REFUND FOR REFUND FOR ROMING PRODUCTS DURING THE UNDERGINAL OFFICE AND FARATION TO REPAR, REPLACE OR REFUND FOR ROMOLTO FOR ROMO

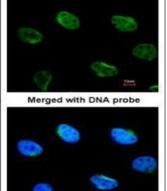


## Product Images For MUS81 Polyclonal Antibody



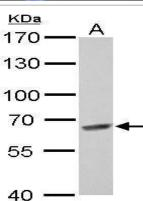
## MUS81 Antibody (PA5-21276) in ICC/IF

Immunofluorescent analysis of MUS81 in HeLa cells fixed in 4% paraformaldehyde at RT for 15 min, using a MUS81 polyclonal antibody (Product # PA5-21276). Green: Primary antibody at a dilution of 1:500. Red: Phalloidin, a cytoskeleton marker, diluted at 1:200. Scale bar = 10 µm.



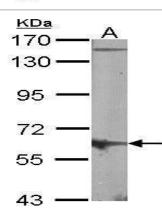
#### MUS81 Antibody (PA5-21276) in ICC/IF

Immunofluorescent analysis of MUS81 in paraformaldehyde-fixed HeLa cells using a MUS81 polyclonal antibody (Product # PA5-21276) at a 1:100 dilution.



#### MUS81 Antibody (PA5-21276) in WB

Western blot analysis of MUS81 using 30 µg Rat2 whole cell lysate. Samples were loaded onto a 7.5% SDS-PAGE gel and probed with a MUS81 polyclonal antibody (Product # PA5-21276) at a dilution of 1:1000.



#### MUS81 Antibody (PA5-21276) in WB

Western blot analysis of MUS81 using 30µg of NIH-3T3 lysate. Samples were loaded onto a 7.5% SDS-PAGE gel and probed with a MUS81 polyclonal antibody (Product # PA5-21276) at a dilution of 1:1000.

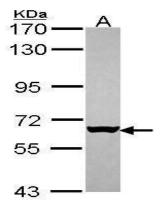
ThermoFish

SCIENTIFIC

For Research Use Only. Not for use in diagnostic procedures. Not for resale without express authorization.

Products are warranted to operate or perform substantially in conformance with published Product specifications regulated by FDA is made. The warranty provided herein is valid only when used by properly trained individuals. Unless otherwise stated in the Documentation, this warranty is limited to one year from date of shipment when the Product is subjected to normal, proper and intended usage. This warranty does not exited to anyone other than the Buyer. Any model or samp unrished to Buyers in smerki illustrative of the general type and guilty of oods and does not exited to the present that any Product will conform to such model or samp.

NO OTHER WARRANTIES, EXPRESS OR IMPLED, ARE GRANTED INCLUDING WITHOUT LIMITATION, IMPLIED WARRANTIES OF MERCHANTABILITY, FITNESS FOR ANY PARTICULAR PURPOSE, OR NON INFRINGEMENT. BUYER'S EXCLUSIVE REMEDY FOR NON-CONFORMING PRODUCTS DURING THE WARRANTY PERIOD IS LIMITED TO REPAIR, REPLACEMENT OF OR REFUND FOR THE NON-CONFORMING PRODUCT(S) AT SELEX SOLE OPTION. THERE IS NO OBLIGATION TO REPAIR, REPLACE OR REFUND FOR PRODUCTS AS THE RESULT OF (I) ACCIDENT, DISASTER OR EVENT OF FORCE MALEURE, (II) MISUSE, FAULT OR NECLIGENCE OF OR BY BUYER, (II) USE OF THE PRODUCTS IN A MANNER FOR WHICH THEY WERE NOT DESIGNED, (IV) IMPROPER STORAGE AND HANDLING OF THE PRODUCTS. IN A MANNER FOR WHICH THEY WERE NOT DESIGNED, (IV) IMPROPER STORAGE AND HANDLING OF THE PRODUCTS. IN A MANNER FOR WHICH THEY WERE NOT DESIGNED, (IV) IMPROPER STORAGE AND HANDLING OF THE PRODUCTS. IN A MANNER FOR WHICH THEY WERE NOT DESIGNED, (IV) IMPROPER STORAGE AND HANDLING OF THE PRODUCTS. IN A MANNER FOR WHICH THEY WERE NOT DESIGNED, (IV) IMPROPER STORAGE AND HANDLING OF THE PRODUCTS. IN A MANNER FOR WHICH THEY WERE NOT DESIGNED, (IV) IMPROPER STORAGE AND HANDLING OF THE PRODUCTS. IN A MANNER FOR WHICH THEY WERE NOT DESIGNED, (IV) IMPROPER STORAGE AND HANDLING OF THE PRODUCTS. IN A MANNER FOR WHICH THEY WERE NOT DESIGNED AND HANDLING OF THE PRODUCTS. IN A MANNER FOR WHICH THEY WERE NOT DESIGNED AND HANDLING OF THE PRODUCT. IN A MANNER FOR WHICH THEY WERE NOT DESIGNED AND HANDLING OF THE PRODUCT. IN A MANNER FOR WHICH THEY PROVE AND HANDLING OF THE PRODUCT. IN A MANNER FOR WHICH THEY PROVE AND HANDLING OF THE PRODUCT. IN A MANNER FOR WHICH THEY WERE NOT DESIGNED AND HANDLING OF THE PRODUCT. IN A MANNER FOR WHICH THEY PROVE AND HANDLING OF THE PRODUCT. IN A MANNER FOR WHICH THEY PROVE AND HANDLING OF THE PRODUCT. IN A MANNER FOR WHICH THEY PROVE AND HANDLING OF THE PRODUCT. IN A MANNER FOR THE PROVIDED AND HANDLING OF THE PROVIDED AND HANDLING OF THE PROVIDED. THEY PROVE AND HANDLING OF THE PROVE AND HANDLING OF THE PROVIDED. THE PROVIDED AND HANDLING OF TH



#### MUS81 Antibody (PA5-21276) in WB

Western blot analysis of MUS81 using 30µg of HepG2 lysate. Samples were loaded onto a 7.5% SDS-PAGE gel and probed with a MUS81 polyclonal antibody (Product # PA5-21276) at a dilution of 1:500.

For Research Use Only. Not for use in diagnostic procedures. Not for resale without express authorization.

Products are warranted to operate or perform substantially in conformance with published Product specifications in effect at the time of sale, as set forth in the Production documentation, specifications and/or accompanying package inserts ("Documentation"). No claim of suitability for use in applications regulated by FDA is made. The warranty provided herein is valid only when used by properly trained individuals. Unlies otherwise stated in the Documentation, inits warranty is limited to oney set from date of shipment when the Product is subjected to normal, proper and intended usage. This warranty does not extend to anyone other than the Buyer. Any model or sample lumined to Buyer and used of goods and does not be present that any hordust will confident to such model or sample.

NO OTHER WARRANTIES, EXPRESS OR IMPLED, ARE GRANTED INCLUDING WITHOUT LIMITATION, IMPLIED WARRANTIES OF MERCHANTABILITY, FITNESS FOR ANY PARTICULAR PURPOSE, OR NON INFRINGEMENT. BUYER'S EXCLUSIVE REMEDY FOR NON-CONFORMING PRODUCTS DURING THE WARRANTY PERIOD IS LIMITED TO REPAIR, REPLACEMENT OF OR REFUND FOR THE NON-CONFORMING PRODUCT(5) AT SILLER'S SOLE OPTION. THERE IS NO OBLIGATION TO REPAIR, REPLACE OR REFUND FOR RPRODUCTS AS THE RESULT OF (I) ACCIDENT, DISASTER OR EVENT OF FORCE MALEURE, (II) MISUSE, FAULT OR NECLIGENCE OF OR BY BUYER, (II) USE OF THE PRODUCTS IN A MANNER FOR WHICH THEY WERE NOT DESIGNED, (OR (V) IMPROPER STORAGE AND HADADIUNG OF THE PRODUCTS. IN A MANNER FOR WHICH THEY WERE NOT DESIGNED, (OR (V) IMPROPER STORAGE AND HADADIUNG OF THE PRODUCTS. IN A MANNER FOR WHICH THEY WERE NOT DESIGNED, (OR (V) IMPROPER STORAGE AND HADADIUNG OF THE PRODUCTS. IN A MANNER FOR WHICH THEY WERE NOT DESIGNED, (OR (V) IMPROPER STORAGE AND HADADIUNG OF THE PRODUCTS. IN A MANNER FOR WHICH THEY WERE NOT DESIGNED, (V) IMPROPER STORAGE AND HADADIUNG OF THE PRODUCTS. IN A MANNER FOR WHICH THEY WERE NOT DESIGNED, (V) IMPROPER STORAGE AND HADADIUNG OF THE PRODUCTS. IN A MANNER FOR WHICH THEY WERE NOT DESIGNED, (V) IMPROPER STORAGE AND HADADIUNG OF THE PRODUCTS. IN A MANNER FOR WHICH THEY WERE NOT DESIGNED, (V) IMPROPER STORAGE AND HADADIUNG OF THE PRODUCTS. IN A MANNER FOR WHICH THEY WERE NOT DESIGNED SHORE STORAGE AND HADADIUNG OF THE PRODUCTS. IN A MANNER FOR WHICH THEY WERE NOT DESIGNED SHORE STORAGE AND HADADIUNG OF THE PRODUCTS. IN A MANNER FOR WHICH THEY WERE NOT DESIGNED SHORE STORAGE AND HADADIUNG OF THE PRODUCTS. IN A MANNER FOR WHICH THEY WERE NOT DESIGNED SHORE SHORE

Thermo Fisher

SCIENTIFIC