



Website: thermofisher.com Customer Service (US): 1 800 955 6288 ext. 1 Technical Support (US): 1 800 955 6288 ext. 441 thermofisher.com/contactus



Product data sheet

# PARL Polyclonal Antibody

Catalog Number PA5-20579

| Details            |   |
|--------------------|---|
| Size               | 100 μg  |
| Host/Isotope       | Rabbit / IgG  |
| Class              | Polyclonal  |
| Туре               | Antibody  |
| Immunogen          | A 15 amino acid peptide from near the amino terminus of human PARL.                     |
| Conjugate          | Unconjugated  |
| Form               | Liquid  |
| Concentration      | 1 mg/mL   |
| Purification       | Antigen affinity chromatography   |
| Storage buffer     | PBS   |
| Contains           | 0.02% sodium azide  |
| Storage Conditions | Maintain refrigerated at 2-8°C for up to 3 months. For long term storage store at -20°C |

| Species Reactivity           |                   |
|------------------------------|-------------------|
| Species reactivity           | Human, Mouse, Rat |
|                              |                   |
| Tested Applications          | Dilution *        |
| Western Blot (WB)            | 1-2 μg/mL         |
| Immunocytochemistry (ICC/IF) | 2.5 μg/mL         |
|                              |                   |

<sup>\*</sup> Suggested working dilutions are given as a guide only. It is recommended that the user titrate the product for use in their own experiment using appropriate negative and positive controls.

### Product specific information

Despite its predicted molecular weight of ~42kDa, PARL is observed at a higher molecular weight in SDS-PAGE. A suggested positive control is NIH-3T3 cell lysate. PA5-20579 can be used with blocking peptide PEP-0699.

### Background/Target Information

This gene encodes a mitochondrial integral membrane protein. Following proteolytic processing of this protein, a small peptide is formed and translocated to the nucleus. This gene may be involved in signal transduction via regulated intramembrane proteolysis of membrane-tethered precursor proteins. Variation in this gene has been associated with increased risk for type 2 diabetes. Alternative splicing results in multiple transcript variants encoding different isoforms.

For Research Use Only. Not for use in diagnostic procedures. Not for resale without express authorization.


For Research Use Only. Not for use in diagnostic procedures. Not for resale without express authorization

Products are warranted to operate or perform substantially in conformance with published Product specifications in effect at the time of sale, as set forth in the Production documentation, specifications and/or accompanying package inserts ("Documentation"). No claim of suitability for use in applications regulated by FDA is made. The warranty provided herein is valid only when used by properly trained individuals. Unless otherwise stated in the Documentation, this warranty is limited to one year from date of shipment when the Product is subjected to normal, proper and intended usage. This warranty does not extend to anyone other than the Buyer. Any model or sample furnished to Buyer is merely illustrative of the general type and quality of goods and does not represent that any Product will conform to such model or sample.

NO OTHER WARRANTIES, EXPRESS OR IMPLED, ARE GRANTED INCLUDING WITHOUT LIMITATION, IMPLIED WARRANTIES OF MERCHANTABILITY, FITNESS FOR ANY PARTICULAR PURPOSE, OR NON INFRINGEMENT. BUYER'S EXCLUSIVE REMEDY FOR NON-CONFORMING PRODUCTS DURING THE WARRANTY PERIOD IS LIMITED TO REPAIR, REPLACE OR REFUND FOR REPLIAD FOR THE NON-CONFORMING PRODUCT(S) AT SELLER'S SOLE OPTION. THERE IS NO OBLIGATION TO REPAIR, REPLACE OR REFUND FOR PRODUCTS AS THE RESULT OF (I) ACCIDENT, DISASTER OR EVENT OF FORCE MAJEURE, (II) MISUSE, FAULT OR REGIGE/GENCE OF OR BY BUYER, (III) USE of THE PRODUCTS IN A MANNER FOR WHICH THEY WERE NOT DESIDE, OR (IV) IMPROPER STORAGE AND HANDLING OF THE PRODUCTS. Unless otherwise expressly stated on the Product or in the documentation accompanying the Product, the Product is intended for research only and is not to be used for any other purpose, including without limitation, unauthorized commercial uses, in vitro diagnostic uses, ex vivo or in vivo therapeutic uses, or any type of consumption by or application to human or animals.

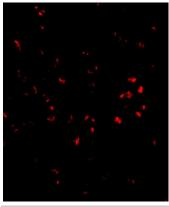


## Product Images For PARL Polyclonal Antibody



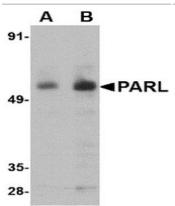
#### PARL Antibody (PA5-20579) in ICC/IF

Immunocytochemistry of PARL in 3T3 cells with PARL Polyclonal Antibody (Product # PA5-20579) at 2.5 µg/mL.



### PARL Antibody (PA5-20579) in ICC/IF

Immunofluorescence of PARL in 3T3 cells with PARL Polyclonal Antibody (Product # PA5-20579) at 2.5 µg/mL.



#### PARL Antibody (PA5-20579) in WB

Western Blot analysis of PARL in 3T3 cell lysate with PARL Polyclonal Antibody (Product # PA5-20579) at (A) 1 and (B) 2  $\mu$ g/mL.

For Research Use Only. Not for use in diagnostic procedures. Not for resale without express authorization.

Products are warranted to operate or perform substantially in conformance with published Product specifications in effect at the time of sale, as set forth in the Production documentation, specifications and/or accompanying package inserts ("Documentation"). No claim of suitability for use in applications regulated by FDA is made. The varranty provided herein is valid only when used by properly trained individuals. Unless otherwise stated in the Documentation, this warranty is limited to one year from date of shipment when the Product is subjected to normal, proper and intended usage. This warranty does not extend to anyone other than the Buyer. Any model or sample unsisted to Buyer is merely illustrative of the general type and quality of goods and does not represent that any Product will conform to such model or sample.

NO OTHER WARRANTIES, EXPRESS OR IMPLED, ARE GRANTED INCLUDING WITHOUT LIMITATION, IMPLIED WARRANTIES OF MERCHANTABILITY, FITNESS FOR ANY PARTICULAR PURPOSE, OR NON INFRINGEMENT. BLYER'S EXCLUSIVE REMETY FOR NON-CONFORMING PRODUCTS DURING YEAR PERIOD IS LIMITED TO REPRIA, BEFLACE OR REFUND FOR PRODUCT FIT IN ENO-CONFORMING PRODUCTS, OF ATELIER'S DICE OFTION. THERE IS NO EDUCATION TO REPRIA, BEFLACE OR REFUND FOR PRODUCTS. AS THE RESULT OF (I) ACCIDISED THE NON-CONFORMING PRODUCTS (IN ADMINISTRY OF THE NON-CONFORMING PRODUCTS (IN ADMINISTRY OF THE NON-CONFORMING PRODUCTS IN A MANNER FOR WHICH THEY WERE NOT DESIGNED, OR IVITY (IN IMPROPER STORAGE AND HANDLING OF THE PRODUCTS. Unless otherwise expressly stated on the Product or in the documentation accompanying the Product, the Product is intended or research only and is not to be used of or any other purposes, including without limitation, unaution uses, in vitro diagnostic uses, in vitro diagnostic uses, or any two of of consumotion by or a conscilation to human or animals.

