



Website: thermofisher.com Customer Service (US): 1 800 955 6288 ext. 1 Technical Support (US): 1 800 955 6288 ext. 441 thermofisher.com/contactus



ThPOK Polyclonal Antibody

Catalog Number PA1-24492 Product data sheet

Details	
Size	100 µg
Host/Isotope	Rabbit / IgG
Class	Polyclonal
Туре	Antibody
Immunogen	Synthetic peptide region of human ZFP67.
Conjugate	Unconjugated
Form	Liquid
Concentration	1 mg/mL
Storage Conditions	Store at 4°C short term. For long term storage, store at -20°C, avoiding freeze/thaw cycles.

Species Reactivity	
Species reactivity	Human
Tested Applications	Dilution *
Immunohistochemistry (Paraffin) (IHC (P))	2-10 μg/mL
Western Blot (WB)	0.2-2.5 μg/mL

^{*} Suggested working dilutions are given as a guide only. It is recommended that the user titrate the product for use in their own experiment using appropriate negative and positive controls.

Product specific information

Recommended positive controls: HepG2, human fetal liver. Predicted reactivity: Cow: 86%; Dog: 86%; Guinea Pig: 86%; Horse: 86%; Mouse: 79%; Rabbit: 86%; Rat: 86%. Store product as a concentrated solution. Centrifuge briefly prior to opening the vial.

Background/Target Information

ZFP67 is an early growth response gene that encodes a zinc finger-containing transcription factor that binds to the promoter regions of type I collagen genes (e.g., COL1A1; MIM 120150) and has a role in development.

For Research Use Only. Not for use in diagnostic procedures. Not for resale without express authorization.

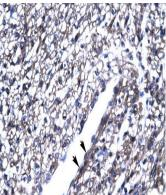
For Research Use Only. Not for use in diagnostic procedures. Not for resale without express authorization

Products are warranted to operate or perform substantially in conformance with published Product specifications in effect at the time of sale, as set forth in the Production documentation, specifications and/or accompanying package inserts ("Documentation"). No claim of suitability for use in applications regulated by FDA is made. The warranty provided herein is valid only when used by properly trained individuals. Unless otherwise stated in the Documentation, this warranty is limited to one year from date of shipment when the Product is subjected to normal, proper and intended usage. This warranty does not extend to anyone other than the Buyer. Any model or sample furnished to Buyer is merely illustrative of the general type and quality of goods and does not represent that any Product will conform to such model or sample.

NO OTHER WARRANTIES, EXPRESS OR IMPLED, ARE GRANTED INCLUDING WITHOUT LIMITATION, IMPLIED WARRANTIES OF MERCHANTABILITY, FITNESS FOR ANY PARTICULAR PURPOSE, OR NON INFRINGEMENT. BUYER'S EXCLUSIVE REMEDY FOR NON-CONFORMING PRODUCTS DURING THE WARRANTY PERIOD IS LIMITED TO REPAIR, REPLACE OR REFUND FOR REPLIND FOR THE NON-CONFORMING PRODUCT(S) AT SELLER'S SOLE OPTION. THERE IS NO OBLIGATION TO REPAIR, REPLACE OR REFUND FOR PRODUCTS AS THE RESULT OF (I) ACCIDENT, DISASTER OR EVENT OF FORCE MAJEURE, (II) MISUSE, FAULT OR NEGLEGIESCO FOR BY BY UPER, (III) USE of THE PRODUCTS IN A MANNER FOR WHICH THEY WERE NOT DESIDE, OR (IV) IMPROPER STORAGE AND HANDLING OF THE PRODUCTS. Unless otherwise expressly stated on the Product or in the documentation accompanying the Product, the Product is intended for research only and is not to be used for any other purpose, including without limitation, unauthorized commercial uses, in vitro diagnostic uses, or any type of consumption by or application to human or animals.

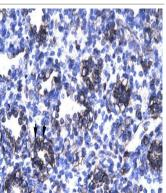


Product Images For ThPOK Polyclonal Antibody



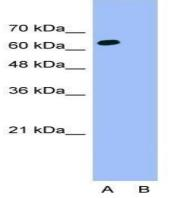
ThPOK Antibody (PA1-24492) in IHC (P)

Immunohistochemistry (Paraffin) analysis of ThPOK in human heart tissue using ThPOK Polyclonal Antibody (Product # PA1-24492) at a dilution of $4.0-8.0~\mu g/mL$.




ThPOK Antibody (PA1-24492) in IHC (P)

Immunohistochemistry (Paraffin) analysis of ThPOK in human lung tissue using ThPOK Polyclonal Antibody (Product # PA1-24492) at a dilution of 4.0-8.0 μ g/mL.



ThPOK Antibody (PA1-24492) in WB

Western Blot analysis of ThPOK was performed by loading HepG2 cells. Proteins were transferred to a membrane and probed with a ThPOK Polyclonal Antibody (Product # PA1-24492) at a dilution of 1.25 μ g/mL. Lane A : Primary antibody, Lane B : Primary antibody + Blocking peptide



ThPOK Antibody (PA1-24492) in WB

Western Blot analysis of ThPOK was performed by loading human fetal liver tissue. Proteins were transferred to a membrane and probed with a ThPOK Polyclonal Antibody (Product # PA1-24492) at a dilution of 1 µg/mL.

or Research Use Only. Not for use in diagnostic procedures. Not for resale without express authorization.

Products are warranted to operate or perform substantially in conformance with published Product specifications in effect at the time of sale, as set forth in the Production documentation, specifications and/or accompanying package inserts ("Documentation"). No claim of suitability for use in applications regulated by FDA is made. The varranty provided herein is valid only when used by properly trained individuals. Unless otherwise stated in the Documentation, this warranty is limited to one year from date of shipment when the Product is subjected to normal, proper and intended usage. This warranty does not extend to anyone other than the Buyer. Any model or sample unsisted to Buyer is merely illustrative of the general type and quality of goods and does not represent that any Product will conform to such model or sample.

NO OTHER WARRANTIES, EXPRESS OR MINELD, ARE GRANTED INCLUDING WITHOUT LIMITATION, IMPLIED WARRANTIES OF MERCHANTABILITY, FITNESS FOR ANY PARTICULAR PURPOSE, OR NON INFRINGEMENT. BUYER'S EXCLUSIVE REMEDY FOR NON-CONFORMING PRODUCTS DURING THE WARRANTY PERIOD IS LIMITED TO REPRIA, PERIOLACEMENT OF OR REFUND FOR THE NON-CONFORMING PRODUCTS DATE IN ADMINISTER, OR WITHOUT OF THE PROPAGE AND THE PROPAGE OR THE PURPOR OF REPRODUCTS AS THE RESULT OF (I) ACCIDENT OF FORCE MALEYER, (II) MISSISSE, FAULT OR NEGLECON TO THE PROPAGE OR REPUND FOR PRODUCTS AS THE RESULT OF (I) ACCIDENT OF FORCE MALEYER, (III) MISSISSE, FAULT OR NEGLECON TO THE PRODUCTS AS THE RESULT OF (III) ACCIDENT OF THE PRODUCTS IN A MANNER FOR WHICH THEY WERE NOT DESIGNED, OR (IV) MIPROPER STORAGE AND HANDLING OF THE PRODUCTS. Unless otherwise expressly stated on the Product or in the documentation accompanying the Product, the Product is intended for research only and is not to be used and or in any objectives, including without limitation, unathorized commercial uses, in vity does provide uses, or any to be of consumption by or a condication to human or animals.



90 KDa_ 60 KDa_ 42 KDa_ 32 KDa_ 23 KDa_

ThPOK Antibody (PA1-24492) in WB

Western Blot analysis of ThPOK was performed by loading HepG2 cells. Proteins were transferred to a membrane and probed with a ThPOK Polyclonal Antibody (Product # PA1-24492) at a dilution of 1.0-2.0 μ g/mL.

For Research Use Only. Not for use in diagnostic procedures. Not for resale without express authorization

Products are warranted to operate or perform substantially in conformance with published Product specifications in effect at the time of sale, as set forth in the Production documentation, specifications and/or accompanying package inserts ("Documentation"). No claim of suitability for use in applications regulated by FDA is made. The warranty provided herein is valid only when used by properly trained individuals. Unless otherwise stated in the Documentation, this warranty is limited to one year from date of shipment when the Product is subjected to normal, proper and intended usage. This warranty does not extend to anyone other than the Buyer. Any model or sample furnished to Buyer is merely illustrative of the general type and quality of goods and does not represent that any Product will conform to such model or sample.

NO OTHER WARRANTIES, EXPRESS OR IMPLED, ARE GRANTED INCLUDING WITHOUT LIMITATION, IMPLIED WARRANTIES OF MERCHANTABILITY, FITNESS FOR ANY PARTICULAR PURPOSE, OR NON INFRINGEMENT. BUYER'S EXCLUSIVE REMEDY FOR NON-CONFORMING PRODUCTS DURING THE WARRANTY PERIOD IS LIMITED TO REPAIR, REPLACE OR REFUND FOR THE RESULT OF (1) ACCIDENT, DISASTER OR EVENT OF FORCE MAJEURE, (1) MISUSE, FAULT OR NEGLIGIENCE OF OR BY BUYER, (11) USE OF THE PRODUCTS IN A MANNER FOR WHICH THEY WERE NOT DESPONDED RETORAGE AND HANDLING OF THE PRODUCTS. HOW In this softensive sexpressly stated on the Product or in the documentation accompanying the Product, the Product is intended for research only and is not to be used for any other purpose, including without limitation, unauthorized commercial uses, in vitro diagnostic uses, or any type of consumption by or application to human or animals.

